Pre- and In-Service Teachers' Perceptions of Learning through Research Workshops in a Hispanic-Serving Institution in USA: A Review of Two Years' Accumulative Data

Ming-Tsan P. Lu¹, Yousun Shin² & Terry Overton²

Correspondence: Ming-Tsan P. Lu, The University of Texas Rio Grande Valley, Rio Grande Valley, Texas, USA. Tel: 1-956-882-7674. E-mail: MingTsan.Lu@utrgv.edu

Received: January 29, 2016 Accepted: February 17, 2016 Online Published: March 15, 2016

Abstract

The purpose of the study was to report the analysis results of two-year accumulative data from Research Academy workshops held for pre-service and in-service teachers in a southern state Hispanic-Serving Institution. Graduate students' perceptions of learning through these professional development workshops were reported. Statistical analyses were performed. The study found consistent and significant gains of participants' confidence in educational research skills and knowledge. Future directions, limitations, and implications were discussed.

Keywords: research workshop, perception of learning, Hispanic-Serving Institution, teacher professional development

1. Introduction

Professional development for teachers has been recognized as one of the core elements to improve quality of teaching and learning for students (Borko & Putman, 1995; Darling-Hammond, 1992; Darling-Hammond, 1997; Thompson & Zeuli, 1999). Advancing knowledge and skills is considered a main purpose of education-related professional development (Garet, Porter, Desimone, Birman, & Yoon, 2001; Shulman & Sparks, 1992). A group of faculty members with different educational backgrounds in a southern state university in the United States with 93% of its students being Hispanic established the College of Education Research Council (COERC) in Fall 2012 (Lu, Ward, Overton, & Shin, 2014). This Hispanic-Serving Institution (HSI) has held over two years of Research Academy workshops and the initial analyses from the first year's workshops had demonstrated high effectiveness of workshop implementation (Lu, Ward, Overton, & Shin, 2014). The purpose of the study was to review and report the analysis results of 2-year accumulative data from Research Academy workshops held by COERC for mainly pre-service and in-service teachers in the HSI. Participating graduate students' perceptions of learning through this specific type of professional development workshops, namely the research workshops, were investigated and reported. The paper first reviewed related literature, described the research study method, then reported the two-year data analysis results, and lastly discussed limitations and implications.

2. Literature Review

Professional development is viewed as essential to educational reform and is closely linked to teacher learning and improved instruction for student achievement (Desimone, 2009; Sykes, 1996). Therefore, professional development is interchangeably used with educational reform to some degree (Desimone, 2009; Sykes, 1996). Little (1993) examines in-service and pre-service teachers' professional development as a way of educational reform (Little, 1993). It is important to understand the major elements of effective professional development in order to determine the possible effects that professional development might have on educational reform (Desimone, 2009).

¹ Department of Teaching and Learning, The University of Texas Rio Grande Valley, Rio Grande Valley, Texas, USA

² The University of Texas Rio Grande Valley, Stephen F. Austin State University, Rio Grande Valley, Texas, USA

2.1 Effective Professional Development

Some research studies examine the effectiveness of professional development workshops or seminars (e.g., Boyle, While, & Boyle, 2004; Lu, Ward, Overton, & Shin, 2014). Several research studies suggest that professional development mainly emphasizes the subject matter content, curriculum, or strategy use to teach students in an effective way and consequently to increase students' achievement (Cohen & Hill, 2000; Kennedy, 1998). Penuel, Fishman, Yamaguchi, and Gallagher (2007) examined the effects of different characteristics of a science program on teachers' perception about knowledge gains and ability to implement the program in the classroom. The results from a survey of 454 teachers highlighted the importance of coherent professional development experiences for successful teacher learning and program implementation. The study also underpinned that combined effects of time for teachers to implement the science program and technical support from a school or a district contributed to high-quality professional development and promoted the implementation of the science program.

Content focus has been argued to be the most influential factor leading to effective professional development (e.g., Banilower, Heck, & Weiss, 2007; Cohen & Hill, 2000; Cohen, 1990). Many studies, based on various methodologies such as case studies, quasi-experiments, longitudinal studies, and experimental designs, clearly supported the significance of content focus (Banilower, Heck, & Weiss, 2007; Cohen & Hill, 2000; Cohen, 1990; Desimone, Porter, Garet, Yoon, & Birman, 2002; Garet et al., 2001). In addition to content focus, Loucks-Horsley and Matsumoto (1999) considered immersion in inquiry as one of the essential elements for effective professional development, in which participants engage in an activity that they are likely to practice with their own students.

Regarding effective activities that contribute to the success of professional development, previous research studies have found and identified the following: participant engagement in structured and collaborative interactions around topics, coaching or mentoring arrangements in which participants have rich opportunities to work with more experienced teachers, facilitated networks between teachers and groups to explore and discuss topics of interest, sharing information, and pursuing common goals (Darling-Hammond, 1992; Hargreaves & Fullan, 1992; Lieberman, 1996; Loucks-Horsley, Styles, & Hewson, 1996; Richardson, 1996).

The effective activities or components of professional development may be associated with time involvement. Some researchers investigated if professional development sessions longer in duration were more effective since they allowed teachers to have more practice time and more time to reflect upon their teaching as part of an ongoing process (e.g., Shields, Marsh, & Adelman, 1998; Weiss, Montgomery, Ridgway, & Bond, 1998; Weiss, Banilower, & Shimkus, 2004). As a major characteristic of professional development, a handful of research studies examined the duration or length of the professional development and its association with the depth of teaching and teacher changes (Shields, Marsh, & Adelman, 1998; Weiss, Montgomery, Ridgway, & Bond, 1998; Weiss, Banilower, & Shimkus, 2004). Brinkerhoff (2006) examined the effects of long-duration professional development designed to develop teachers' technology skills. He analyzed data from the surveys of participants' self-assessment technology skills and self-efficacy, beliefs and feelings on the use of technology in classrooms, technology integration into the classroom, and teacher interviews. The professional development was designed to support teachers' mastery of technology skills and integration practices across two academic years and this long-duration academy allowed teachers to overcome the issue of insufficient time to acquire a skill while applying it in classrooms. The results from data analysis revealed that the participants significantly gained technology skills and computer self-efficacy, with little change to technology integration beliefs and practice. The article identified two major contributing factors to the success of the professional development: (1) the extended nature of the academy program, and (2) teacher participants volunteered to participate in the academic workshop program based on their own needs or interests.

Taken together, the core elements playing important roles in determining the effectiveness of professional development include the following: content focus (Cohen & Hill, 2000; Cohen, 1990; Garet et al., 2001), active learning (Banilower & Shimkus, 2004; Borko, 2004; Darling-Hammond, 1997), coherence, the extent to which knowledge gains from professional development are consistent with teachers' knowledge and beliefs (Elmore & Burney, 1996), duration including both the span of time over which professional development is spread and the amount of time spent in the professional development (Cohen & Hill, 2000; Fullan, 1993; Guskey, 2003; Supovitz & Turner, 2000), and collective participation in which participation from the same school, grade, or department might generate potential interaction and discourse among teachers as a powerful form of teacher learning (Banilower & Shimkus, 2004; Borko, 2004; Desimone, 2003; Fullan, 1993).

2.2 The Role of Research in Teacher Education

However, the role of research in teacher education is less explored while addressing the effectiveness of professional development focusing on subject matters such as science or mathematics or core elements for effective professional development. The main purpose of promoting research is to sharpen and maintain teachers' insight and professional curiosity (Rudduck, 1985). Effective teaching involves not only the ability to implement new strategies, develop effective tasks, and provide assessment tools tailored to different students' learning style but also the ability to apply and adopt new evidence-based research in specific classroom contexts (Stafford, 2006). This level of teacher quality cannot be accomplished unless teachers are knowledgeable about new research in their subject matter and new research methodologies and are eventually trained to be teacher researchers themselves for enhancing teaching practice.

Although research is widely recognized as an essential educational component, there remains a concern about how to efficiently implement research in educational settings. For example, research components and skills should be integrated into research within the teaching contexts for effectively creating an environment in which research knowledge or skills are needed to complete their immediate tasks (Lovat, Davies, & Plotnikoff, 1995). Despite several previous studies about the significance and subsequent influential factors of professional development, there is a relative paucity of studies designed to implement research components in the professional development, and let alone to evaluate the effects of long-durational research knowledge-and-skill integration workshops for pre-service or in-service teachers.

The paper augmented current literature in teacher's research-oriented professional development by describing a series of professional development workshops focusing on infusing research knowledge and skills into teaching context. The paper further explored the participants' perceptions of knowledge and confidence gains over the series of professional development and the relations between their achievement and other influential variables which might be related to their learning outcomes.

2.3 Research Academy Workshops

The Research Academy workshops were described and reported by Lu, Ward, Overton, and Shin (2014). The first two years of workshop series consisted of 13 workshops with various topics and details (Table 1). The APA/Academic writing workshop contained the most valid data points, with participants (N=64) while review of statistics has the fewest participants (N=19). The second years' workshops' order was changed based on the first year's empirical data, in which a new framework was formed with the order of APA writing, journal reading, research method, IRB process, qualitative research method, and proposal writing. The highest number of the participants in APA writing workshop indicated the graduate students' and novice researchers' urgent need for APA format, academic writing, and the basic structure of academic paper. Therefore this workshop was offered first in the second year. In a similar vein, the review of statistics session was provisionally eliminated from the workshop series due to the issues with time conflict and the participant's responses over the topic.

Table 1. The order of the workshops in 2012-2014

	Year 1	Year 2	
Title	Order & No.	Order and No.	Description
	(2012-2013)	(2013-2014)	
Journal Reading	1 (N=30)	2 (N=49)	- Elements of journal articles
Journal Reading	1 (14 30)	2 (11 47)	- Abstract activity
			- Brief descriptions of APA styles
APA Writing	2 (N=64)	1 (N=63)	- Definition of Plagiarism
			- References & citations
			- Introduction of research methods
Research Methods	3 (N=37)	3 (N=38)	- Qualitative/quantitative/mixed-up methods
			- How to design own research
Review of Statistics	4 (NI-10)		- Introduction of basic statistics
Review of Statistics	4 (N=19)		- how to interpret the statistical information
Qualitative Research	5 (NI-42)	5 (NI-20)	- Instruction of various types of qualitative research
Method	5 (N=43)	5 (N=20)	methods & analyzing techniques
IDD Days and	((NI-42)	4 (NI-40)	- Understanding IRB process & procedures
IRB Process	6 (N=43)	4 (N=40)	- The importance of research ethics

Proposal Writing for			- How to target a conference
Conferences and	7 (N=26)	6 (N=11)	- Familiarizing with proposal templates/criteria
Meeting			- To write an proposal for a targeted conference

The workshop series were designed and structured based on student needs and their calls for facilitating and internalizing their academic writing process in their real life context. The following figure (Figure 1) was set up at the second year and it represents the core contents and structure of the workshop series. Though research or academic writing is not considered a linear process, novice researchers or teachers can easily follow these sequences of workshops without losing their research foci.



Figure 1. Flow chart of the workshop series

2.4 Research Questions

With two years' accumulative quantitative data on all Research Academy's professional development workshops, the investigators asked the following Research Questions (RQs):

- 1) Are there any significant mean differences in participants' overall confidence level before and after each workshop and over the two years?
- 2) Are there any significant mean differences in participants' perceptions before and after each workshop and over the two years?
- 3) To what extent do the participant's overall confidence and other relevant variables impact their achievement test scores?

3. Method

3.1 Participants

The total number of the participants was 492 consisting of COE graduate students who are currently enrolled in the southern state university and teachers or practitioners who already graduated from the university. These graduate students are all pre- and in-service teachers. The majority of the participants were females (female: 67%, male: 33%) and a substantial number of the participants were repeat attendees of the workshops. Their average age and years of teaching experience were 36.6 and 7.57, respectively. The participants' language background reflects on the strong Hispanic influence, showing approximately 47% with Spanish as their L1 while they also

indicated either Spanish or bilingual preferences in reading and writing (16%) and in speaking (32%). Table 2 shows the demographics of participants participated in the study.

3.2 Instruments and Data Collection Procedures

Data collected from each workshop included demographic information, pre-and-post perception survey, pre-and-post content assessment designed by the council committee members, and satisfaction survey (See Lu, Ward, Overton, & Shin, 2014, for detailed description of the instruments and discussion regarding the effectiveness of the workshops by examining pre-and-post content assessment and satisfaction surveys of the workshops). Data collection procedures were all similar and instruments were given in order throughout the workshops: demographic data, pre-perception survey, pre-content assessment before the workshop session starts, and post-perception survey, post-content assessment and satisfaction survey after completing all the workshop sessions including PPT presentation, hands-on activities, and students-committee members' interaction sessions. The perception survey consists of a series of questions about specific skills and knowledge which were essentially covered or required to gain during a workshop. It also consists of an overall confidence rating in which the participants indicated the extent of agreement on a Likert-scale.

3.3 Data Analysis

In addition to exploratory data analysis for descriptive statistics, RQ1 and RQ2 were tested through a series of paired t-tests for within-subject effects and one-way ANOVA to compare pre- and post-tests and between year 1 and year 2 data. Regarding RQ3, an exploratory multiple regression analysis was utilized to identity which elements mainly influenced the performance of the participants (i.e., age, teaching experience, years in a program, pre-and-post overall confidence, and confidence increase, etc.).

Table 2. Summary of demographic data

		Total		Teach		Gen	ıder	Gr	adua	te pi	rogra	m		L1		Readi	ng/Wri	ting	Sı	peaking	;	Work ex	•
Workshop	Year	valid #	age	years	ears years F		М	G&C	C&I		Sp. Ed	Other	English	Spanish	Other	English	Spanisł	Both	English	Spanisł	n Both	Yes	No
Journal	1 st	30		3.1	1	22	4	2	1	0	3	9											
reading	$2^{nd} \\$	63	39	9.9	1.3	44	12	10	4	4	7	13	35	21	3	49	5	5	44	7	8	11	48
APA	1^{st}	64	32.36	3.07	1.3	33	9	12	1	7	13	10	23	17	2	32	3	7	27	6	9	18	22
writing	$2^{nd} \\$	49	33	8.1	1.14	33	14	10	1	3	0	13	37	10	0	41	3	4	38	3	7	34	13
Research	1^{st}	37																					
methods	2^{nd}	38	39	9.4	1.5	26	12	4	2	5	0	11	28	14	0	33	1	4	28	4	7	35	3
statistics	1^{st}	19	35.88	7.4	1.64	14	5	4	4	2	5	4	14	5		18	1		17	2		14	5
0 15 3	1^{st}	43																					
Qualitative	$2^{nd} \\$	27	36	13	1.71	22	5	8	0	2	3	15	15	10	1	22	2	1	20	4	1	19	7
	1^{st}	43	37.84	8.76	1.53	34	9	8	2	1	3	8	21	10	2	28	3	3	26	4	4		
IRB	2^{nd}	39	36	9.32	1.55	24	9	1	0	1	3	8	30	4	0	33	0	1	29	1	4	9	10
Proposal	1^{st}	25	35.59	6.3	2.1	18	5	5	1		4	7	15	8	1	20	1	2	14	4	5	21	2
writing	2^{nd}	15	41	5	1.32	13	2	2	1	2	5	4	11	4	0	14	1	0	14	1	0	14	1

Note. Graduate programs: G&C (Guidance and Counseling), C&I (Curriculum and Instruction), and Others (Ed.D., Ph.D., bilingual education, and early childhood education)

4. Results

4.1 Overall Confidence

Participants were asked to rate their own confidence level before and after the workshops. Table 3 shows their ratings and mean comparison results. Overall there was significant increase in participants' level of confidence in Journal Reading, APA writing (first year), Research Methods (marginal sig.), Qualitative Research, Human Subject Research/IRB, and Preparing Proposals. Statistics Review workshop did not yield confidence increase.

www.ccsenet.org/jel

Year comparisons indicated participants increased their confidence level in Preparing Proposals and decreased their confidence level in APA writing.

Table 3. The summary of overall confidence results

workshop	Year	No. of valid data set	Pre mean (SD)	Post mean (SD)	Paired t-value (df)	p	Cohen's d (effect size r)		son
workshop Journal reading APA writing Research methods Statistics Qualitative IRB								F	p
Journal reading	1 st	30	2.47 (1.01)	3.03 (.81)	-2.379* (29)	.024	.612 (.292)		
Č	2^{nd}								
APA writing	1 st	41	1.93 (1.00)	2.44 (.98)	-2.548* (40)	.015	.515 (.250)	19.501***	000
	2^{nd}	60	1.67 (.95)	1.45 (1.19)	1.148 (59)	.256 .204 (.101)		19.301	.000
Dagaarah	1^{st}								
	2^{nd}	16	2.24 (.77)	2.65 (.59)	-2.076 (15)	.055	.600 (.286)		
Statistics	1 st	19	1.63 (.96)	1.89 (1.15)	815 (18)	.426	.245 (.122)		
	1^{st}								
Qualitative	2 nd	12	2.00 (.74)	4.17 (.72)	-8.990*** (11)	.000	2.972 (.830)		
IDD	1 st	30	1.84 (1.10)	2.88 (.92)	-4.011*** (29)	.000	1.026 (.456)	1.279	.262
IKD	2^{nd}	25	1.40 (.68)	2.66 (.75)	-7.960*** (24)	.000	1.760 (.661)	1.279	.202
Proposal writing	1 st	12	1.94 (.66)	3.13 (.62)	-4.062** (11)	.002	2.140 (.731)	16.945***	000
Proposal writing	2 nd	12	2.00 (.74)	4.17 (.72)	-8.990*** (11)	.000	2.972 (.823)	10.943	.000

^{*} *p*<.05; ** *p*<.01; *** *p*<.001

4.2 Results of Perception Survey

4.2.1 APA Workshop

The investigators examined each items on the survey used for participants' perceptions of APA knowledge and skills in the APA workshop. Table 4 and Figure 2 show data analysis results. It is shown that there were significant increases from pre- to post- surveys.

Table 4. APA workshop: results of perception survey

			Pre	Post				Yea	ır
	Item Description	Year	Mean	Mean	Increase	t-value	p	compa	rison
		i cai	(SD)	(SD)	(%)	(df)		(posttest)	
			(3D)	(5D)				F	p
		1 st	1.93	2.62 (.66)	57.94	-6.256***	.000		
1	Major source of errors	1**	(.89)		37.94	(41)	.000	3.47	.065
1	in APA	2 nd	1.67		50.60	-6.874***	000	3.47	.003
		2	(.82)	2.35 (.76)	59.60	.000			

_									
		1 st	1.90	2.50 (.86)	43.45	-5.030***	.000		
2	Proofreading skills	1	(.91)	2.30 (.80)	43.43	(41)	.000	4.44*	.038
2	1 Toolicading Skins	2 nd	1.65	2.15 (.80)	40.96	-5.343***	.000	7.77	.036
		2	(.82)	2.13 (.00)	40.90	(59)	.000		
	Ability to write APA	1 st	2.07	2.64 (.66)	42.46	-5.876***	.000		
3	•	1	(.81)	2.04 (.00)	42.40	(41)	.000	7.49**	.007
3	style	2 nd	1.82	2 25 (75)	32.47	-4.506***	.000	7.49**	.007
		2	(.89)	2.25 (.75)	32.47	(59)	.000		
		1 st	2.10	2 (7 (75)	40.48	-5.876***	.000		
4	Ability to write APA	1	(.82)	2.67 (.75)	40.48	(41)	.000	3.812	.054
	reference list	2 nd	1.88	2.35 (.84)	34.46	-5.350***	.000	3.012	.034
		2	(.87)	2.33 (.84)	34.40	(59)	.000		
		1 st	2.55	2.09 (.72)	32.54	-3.344**	.002		
5	Ability to find APA	1	(.92)	2.98 (.72)	32.34	(41)	.002	5.06*	.027
3	resources	2 nd	2.10	2.62 (.85)	44.21	-4.305***	.000	5.06*	.027
		2	(1.00)	2.02 (.83)	44.21	(59)	.000		
		1 st	1.93	2.44 (00)	10.53	-2.548*	015		
(Orranall confidence	1	(1.00)	2.44 (.98)	18.52	(40)	.015	10 50***	000
O	6 Overall confidence	and	1.67	1.45	0.42	1.148	257	19.50***	.000
		2 nd	(.95)	(1.19)	-9.43	(59)	.256		

^{*} p<.05; ** p<.01; *** p<.001

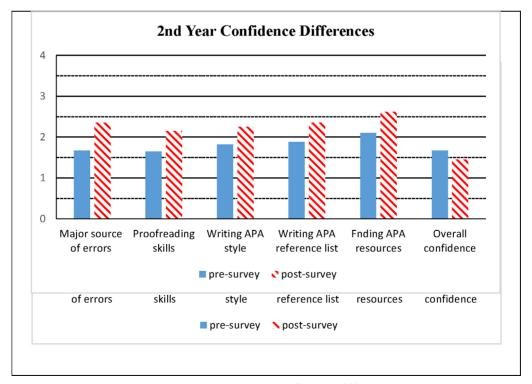


Figure 2. APA workshop confidence differences

4.2.2 IRB Workshop

The investigators examined each items used for participants' perceptions regarding Human Subject Research/IRB knowledge and skills in the IRB workshop. Table 5 and Figure 3 show data analysis results. It is clearly shown that there were significant increases from pre- to post-surveys.

Table 5. IRB workshop: results of perception survey

Item Description	Year	Pre Mean (SD)	Post Mean (SD)	Increase (%)	t-value (df)	p	Yea compa- (postt	rison
-							F	p
	1 st	1.74	2.81	94.27	-7.257***	.000		
1 Major concepts of IRB	•	(.89)	(.59)) 1. 2 /	(33)	.000	.086	.771
1 Major concepts of IRE	2 nd	1.65	2.76	73.04	-9.280***	.000	.000	. / / 1
	2	(.69)	(.74)	73.04	(29)	.000		
	1 st	1.89	2.76	72.38	-4.881***	.000		
Good and bad IRB	1	(.87)	(.62)	12.30	(33)	.000	.000	.986
protocols	2 nd	1.74	2.76	71.57	-6.528***	.000	.000	.980
	2	(.79)	(.74)	/1.5/	(29)	.000		
Protecting Human Subjects	1 st	2.14	2.93	01.10	-4.451***	000		
	1	(1.06)	(.68)	81.19	(33)	.000	077	700
	2 nd	2.12	2.97	40.26	-5.221***	000	.077	.782
		(.98)	(.63)	49.26	(29)	.000		
	1 St	1.91	2.83	01.67	-6.569***	000		
4 IDD 1	1 st	(1.01)	(.62)	91.67	(33)	.000	100	(71
4 IRB procedures	2 nd	1.62	2.76	50.55	-7.663***	000	.182	.671
	2"	(.70)	(.78)	72.55	(29)	.000		
	₄ st	2.00	3.00	00.56	-6.971***	000		
5 D	1 st	(1.06)	(.66)	93.76	(33)	.000	1 220	2.60
5 Resources for IRB	2 nd	1.74	2.82	(2.25	-8.500***	000	1.239	.269
	2"	(.67)	(.72)	62.25	(29)	.000		
	₄ st	1.84	2.88	100.44	-5.308***	000		
	1 st	(1.10)	(.916)	109.44	(29)	.000	4.4=0	
6 Overall confidence	• nd	1.40	2.66		-7.960***	0.05	1.279	.262
o o retain confidence	2 nd	(.68)	(.75)	75.00	(24)	.000		

^{*} p<.05; ** p<.01; *** p<.001

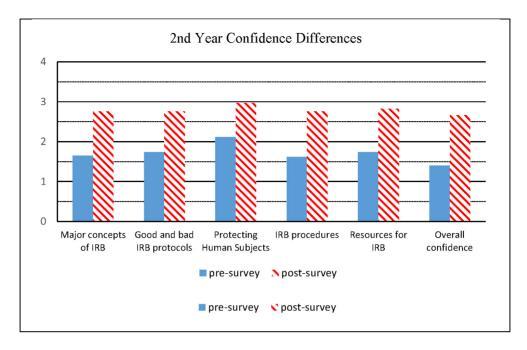


Figure 3. IRB workshop confidence differences

4.2.3 Preparing Proposals for Conferences and Meeting

The investigators examined each item used for participants' perceptions of their proposal preparation ability and skills in the Proposal workshop. Table 6 and Figure 4 show data analysis results. It is clearly shown that there were significant increases from pre- to post- surveys.

Table 6. Preparing proposals for conferences and meeting: results of perception survey

Item Description	Year	Pre Mean (SD)	Post Mean	Increase (%)	t-value (df)	p	Year comparis	son
			(SD)				F	p
Components of	1^{st}	1.85 (.88)	3.12 (.59)	86.66	-7.042*** (25)	.000	4.770*	.036
proposal writing	2^{nd}	2.00 (.95)	3.58 (.67)	112.50	-6.917*** (11)	.000	4.770	.030
Differentiating between	1^{st}	1.92 (.85)	3.00 (.69)	67.33	-6.499*** (25)	.000	8.957**	005
2 good proposals and bad ones	2^{nd}	2.17 (.94)	3.67 (.49)	101.39	-5.745*** (11)	.000	8.93/**	.005
Components of	1 st	1.77 (.77)	3.04 (.66)	84.00	-8.935*** (25)	.000	11 227**	002
3 field-related proposal writing	2^{nd}	2.17 (.94)	3.75 (.45)	104.17	-6.917*** (11)	.000	11.327**	.002
4 Writing a proposal	1 st	1.85 (.93)	2.88 (.71)	72.67	-6.429*** (25)	.000	5 25 44	026
writing	2^{nd}	2.00 (.95)	3.42 (.52)	102.78	-6.189*** (11)	.000	5.374*	.026
Seeking conference 5 information and resources	1 st	2.23 (1.03)	3.19 (.57)	58.00	-6.338*** (25)	.000	10 27 (**	002
	2 nd	2.92 (1.08)	3.83 (.58)	54.86	-4.005** (11)	.002	10.376**	.003

Item Description	Year	Pre Mean (SD)	Post Mean (SD)	Increase (%)	t-value (df)	p	Year comparis (posttes	
1 Components of	1 st	1.85 (.88)	3.12 (.59)	86.66	-7.042*** (25)	.000		
proposal writing	2^{nd}	2.00 (.95)	3.58 (.67)	112.50	-6.917*** (11)	.000	4.770*	.036
Differentiating between	1 st	1.92 (.85)	3.00 (.69)	67.33	-6.499*** (25)	.000	0.05544	005
2 good proposals and bad ones	2^{nd}	2.17 (.94)	3.67 (.49)	101.39	-5.745*** (11)	.000	8.957**	.005
Components of 3 field-related proposal writing	1 st	1.77 (.77)	3.04 (.66)	84.00	-8.935*** (25)	.000	11 22744	002
	2^{nd}	2.17 (.94)	3.75 (.45)	104.17	-6.917*** (11)	.000	11.327**	.002
4 Writing a proposal	1 st	1.85	2.88 (.71)	72.67	-6.429*** (25)	.000	5 274*	026
writing	2^{nd}	2.00 (.95)	3.42 (.52)	102.78	-6.189*** (11)	.000	5.374*	.026
Seeking conference	1 st	2.23 (1.03)	3.19 (.57)	58.00	-6.338*** (25)	.000	10.25644	002
5 information and resources	2^{nd}	2.92 (1.08)	3.83 (.58)	54.86	-4.005** (11)	.002	10.376**	.003
6 Overall confidence	1 st	1.94 (.66)	3.13 (.62)	18.63	-4.062** (11)	.002	4 < 0.454 · · ·	0.05
	2 nd	2.00 (.74)	4.17 (.72)	136.11	-8.990*** (11)	.000	16.945***	.000

^{*} p<.05; ** p<.01; *** p<.001

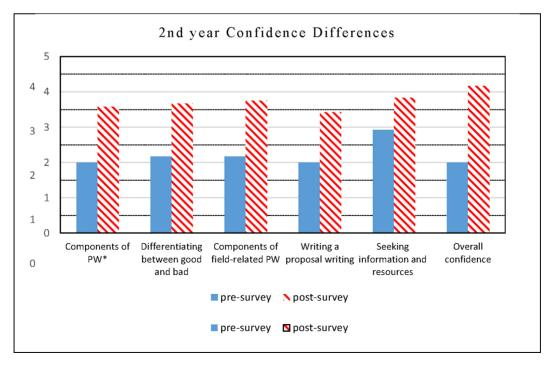


Figure 4. Proposal writing workshop confidence differences

Note. *PW: proposal writing

4.3 Results of Achievement Scores (Pre- and -Posttests)

Table 7 shows the pre- and post-test results for participant achievement assessment in each workshop. From pretests to posttests, there were significant gains in their knowledge and skills in all workshops. Effect sizes were all medium to large. Year comparison shows participants performed better in year 2 in Research Methods and Qualitative Research.

Table 7. Summary of pre-and post-test results

	Year	No. of valid	Pre Mean	Post Mean	Paired t-value	р	Cohen's d (effect size	Year comp (Postte	
		data set	(SD)	(SD)	(df)		r)	F	p
Journal	1 st	30	30.37 (11.92)	40.79 (10.75)	-5.921*** (27)	.000	.918 (.417)		
Writing	2^{nd}	45	4.60 (1.42)	10.33 (2.53)	-15.771*** (44)	.000	2.793 (.813)		
4.70.4	1 st	30	4.78 (4.10)	11.13 (3.48)	-5.080*** (20)	.000	1.670 (.641)		
APA	2^{nd}	57	2.34 (1.59)	3.49 (1.74)	-3.652*** (56)	.000 (.326)			
Research	1 st	29	6.45 (1.94)	7.76 (1.68)	-3.350** (28)	.002	.722 (.340)	12.044 history	000
Methods	2^{nd}	35	6.63 (2.46)	9.91 (2.72)	-7.269*** (34)	.000	1.265 (.534)	13.844***	.000
Statistics Review	1 st	20	8.75 (2.20)	13.95 (3.32)	-5.621*** (19)	.000	1.846 (.678)		
Qualitative	1 st	43	5.58 (2.15)	7.40 (1.59)	-5.802*** (42)	.000	.963	8.999**	004
Research	2^{nd}	12	6.25 (2.22)	9.00 (1.81)	-3.942** (11)	.002	1.358 (.562)	8.999**	.004
IRB	1 st	43	8.51 (2.98)	10.91 (1.95)	-5.636*** (42)	.000	.953 (.430)	1.171	.283
IKD	2^{nd}	38	9.13 (2.07)	11.38 (2.05)	-5.567*** (38)	.000	1.092 (.479)	1.1/1	.263
Proposal	1 st	26	6.08 (2.47)	8.42 (2.12)	-5.759*** (25)	.000	1.067 (.453)	.663	.421
Writing	2 nd	12	6.25 (2.22)	9.00 (1.81)	-3.942** (11)	.002	1.358 (.562)	.003	.421

^{*} p<.05; ** p<.01; *** p<.001

Note. The results of year comparison for the journal reading and APA workshops are not available due to different task types in year 1 and year 2.

4.4 Results of Multiple Regression Analysis for APA Workshop

The investigators conducted exploratory multiple regression analysis on the APA workshop, which contained the most valid data points, and the initial results were shown in Table 8. As teaching experience and overall confidence were significant predictors of achievement scores, the investigators re-ran the analysis for the modified model with step-wise method of entry for the significant predictors. Diagnostics analysis of collinearity was conducted and all Tolerance values were greater than .93, indicating high independency of the model's predictors. Table 9 and Figure 5 show the modified model and the regression equation. The model yielded an R=.547 (R^2 =.299; SE=3.83), and a significant model fit (F(2, 60)=15.771, F(2)=15.771, F(2)=15.

Table 8. APA workshop: regression analysis predicting posttest score (N=63)

Variable	Unstandardiz	ed Coefficients	Standardized Coefficients	4	
Variable	В	SE	Beta (β)	t p	
Age	014	.037	038	376 .708	8
Years in graduate program	.640	.490	.131	1.307 .196	6
Teaching experience	210	.069	302	-3.027* .003	3
Overall confidence (post-survey)	1.536	.385	.402	3.993** .000	0

Note. Constant=4.379, $F(4,58)=8.306***, p<.001, R^2=.316$

Table 9. APA workshop: regression analysis predicting posttest score (N=63) modified model

Variable	Unstandardized C	Coefficients	Standardized Coefficients	4	
variable	B SE Beta (β)		ι	p	
Constant	4.482	.951		4.713***	.000
Teaching experience	211	.068	304	-3.112***	.003
Overall confidence (post-survey)	1.658	.373	.434	4.443***	.000

Note. Constant=4.482, $F(2,60)=15.771***, p<.001, R^2=.299$

Estimated achievement scores = 4.482-0.211 (Teaching experience) + 1.658 (Overall confidence)

Figure 5. Regression equation

5. Discussion

5.1 General Discussion

Several points are worth mentioning from this two-year accumulative data. (A) All attendees of the workshops were graduate students from different graduate programs in the College of Education in this HSI with some years of teaching experience. There were more female than male participants, and most of the participants' first language (L1) is either Spanish or English. Many of the attendees had experience participating in previous Research Academy workshops (Table 2). (B) Most workshops successfully increased participants' overall confidence level, such as the journal reading, APA writing (1st year), research methods (marginal sig.), qualitative research, IRB, and proposal writing workshops (Table 3). The medium to large effect sizes indicated the practical significance of these workshops. It is reasonable to assume that those who had already learned APA style/academic writing in their first year of graduate program did not find the APA workshop particularly helpful in increasing their confidence level in APA writing. In addition, the first year's statistics workshop did not yield significant confidence gains, which showed many students' fear of statistics and a general need for increasing their confidence in statistics and strengthening statistics knowledge and skills for graduate students in this HSI. (C) When examining participants' perception of each item from the APA workshop, the investigators found that there were significant increases in participants' ability to detect major sources of errors in APA, write in APA style, reference list, find resources, and proofreading skills (Table 4 & Figure 2). (D) When examining participants' perception of each item from the IRB workshop, the investigators found that there were significant increases in participants' understanding of major concepts, IRB protocols, human subject protection, IRB procedures, and finding resources for IRB (Table 5 & Figure 3). (E) When examining participants' perception of each item from the Proposal Writing workshop, the investigators found that there were significant increases in participants' ability to determine components of proposal writing and components of field-related proposal writing, differentiate between good and bad proposals, write a proposal, and seek conference information and resources (Table 6 & Figure 4). (F) The significant increase of participants' actual achievement test scores not only demonstrated their gains in research knowledge and skills through these workshops, but also provided evidence to explain their increase in confidence and their positive perception of learning (Table 7). Therefore, Latina/o graduate students at this HSI seemed to provide consistent and correct perceptions of their learning in regard to their actual learning achievements. (G) The modified multiple regression model revealed that teaching experience and overall confidence were significant predictors of achievement scores (Table 9). Those with fewer years of teaching experience tended to obtain better achievement scores in APA and those with higher confidence level tended to perform better in achievement tests (Table 9 & Figure 5).

5.2 Implications

Shifting from content-based, curriculum-based or strategy implementation activities (Cohen & Hill, 2000; Kennedy, 1998) to a more research-based approach, which placed emphasis on how to conduct classroom-related or field-based research, the paper demonstrated a new perspective that might be needed to examine the effectiveness of professional development designed to improve teachers' conceptual understanding of research knowledge and skills.

As these graduate students had provided positive perceptions of their learning research-related knowledge and skills through these workshops, the results of these effective workshops could potentially benefit not only HSIs but also other higher education institutions that emphasize teachers' research ability or educating future teacher researchers. Researchers and practitioners may utilize the study's model for implementing workshops for teachers to learn research-related knowledge and skills and to increase their confidence.

The outcome from the regression analysis could be considered an expected result, given the nature of learner's perception on the workshop. It is assumed that participants' confidence level from participating in a workshop positively influenced and thus predicted their achievement performance (posttest content assessment). Indeed, the higher the overall confidence level a participant had, the better the achievement score was. In addition, the less the participants' teaching experience was, the higher their achievement scores were.

The results implied that the pre-service or novice teachers were more capable of acquiring and adopting new knowledge regarding specific contents from the APA workshop. It might also reflect that pre-service or novice teachers are more urged to conduct time-efficient and cost-effective research in their field. Under the circumstance, the workshop series provided valuable opportunities for them to learn field-related research techniques and skills.

5.3 Limitations of the Study

Since some measurements used in the 2nd years' workshops were improved or modified and thus different from the 1st years', there were some discrepancies that did not allow investigators to make meaningful comparisons. Therefore, it would be more ideal to design and implement consistent measurements for longitudinal data analysis. In addition, though some participants had participated in more than two workshops or in both years, some participants were new and thus were totally different from those who participated in the first years' workshops. This limited some possible repeated-measures continuing data analysis for between year comparisons though the study mainly focused on the structure, perception, and effectiveness of the workshops. Last, though the study had reported many statistically and practically significant results, obtaining more valid data would help further analyses, such as a more comprehensive multiple regression analysis.

5.4 Future Directions for Research

Researchers may consider testing participants' long-term memory by assessing their retention after one week or one month of the workshop. As achievement scores were all tested at the end of each workshop, memories learners obtained might not be firmly stored in their long-term storage. With another round of test performed after one week or one month, the researchers will be able to investigate if these workshops also promoted long-term memories on research-related knowledge and skills. In addition, researchers may consider conducting more analyses in inferential statistics for other workshops other than the APA/academic writing workshop in the future when more valid datasets are collected. Unlike Lawless and Pellegrino (2007) in which they focus more on professional development in instructional technologies, future research may incorporate instructional technologies into teacher's PD training and investigate possible differences that may occur between these different delivery methods (e.g., Lawless & Pellegrino, 2007). Yet, similar to Lawless and Pellegrino's (2007) reporting knowns and unknowns, future studies may investigate what has not been known in teachers' professional development training. Last but not least, to probe these pre-service and in-service teachers' thoughts and opinions, qualitative inquiries, such as focus groups or interviews, may also help uncover what is needed and what aspects of the workshops can be improved or enhanced.

6. Conclusion

The study augmented current literature in teacher's professional development in research by examining the two-year accumulative data from Research Academy workshops held for mainly pre-service and in-service teachers in a southern state Hispanic-Serving Institution in USA. They study found that participating graduate students' perceptions of learning through this specific type of professional development workshops, namely the research workshops, were positive and effective. The study also found consistent and significant gains of confidence level of participants in research skills and knowledge in education. Mean comparisons from the two-year data were reported and the journal reading, APA writing, qualitative research, IRB/human subjects protection, and proposal writing workshops were among the most successful ones in increasing participants' confidence as well as learning outcomes.

References

- Banilower, E., & Shimkus, E. (2004). *Professional development observation study*. Chapel Hill, NC: Horizon Research.
- Banilower, E. R., Heck, D. J., & Weiss, I. R. (2007). Can professional development make the vision of the standards a reality? The impact of the national science foundation's local systemic change through teacher enhancement initiative. *Journal of Research in Science Teaching*, 44(3), 375-395. http://dx.doi.org/10.1002/tea.20145
- Birman, B. F., Desimone, L., Porter, A. C., & Garet, M. S. (2000). Designing professional development that works. *Educational Leadership*, *57*(8), 28-33.
- Borko, H. (2004). Professional development and teacher learning: Mapping the terrain. *Educational Researcher*, 33(8), 3-15. http://dx.doi.org/10.3102/0013189X033008003
- Borko, H., & Putnam, R. T. (1995). Expanding a teacher's knowledge base: A cognitive psychological perspective on professional development. *Professional Development in Education: New Paradigms and Practices*, 35-65.
- Boyle, B., While, D., & Boyle, T. (2004). A longitudinal study of teacher change: What makes professional development effective? *Curriculum Journal*, *15*(1), 45-68. http://dx.doi.org/10.1080/1026716032000189471
- Brinkerhoff, J. (2006). Effects of a long-duration, professional development academy on technology skills, computer self-efficacy, and technology integration beliefs and practices. *Journal of Research on Technology in Education*, 39(1), 22-43. http://dx.doi.org/10.1080/15391523.2006.10782471
- Cohen, D. K. (1990). A revolution in one classroom: The case of Mrs. Oublier. *Educational Evaluation and Policy Analysis*, 12(3), 311-329. http://dx.doi.org/10.3102/01623737012003311
- Cohen, D., & Hill, H. (2000). Instructional policy and classroom performance: The mathematics reform in California. *The Teachers College Record*, 102(2), 294-343. http://dx.doi.org/10.1111/0161-4681.00057
- Darling-Hammond, L. (1992). Reframing the school reform agenda: Developing capacity for school transformation.
- Darling-Hammond, L. (1997). Doing what matters most: Investing in quality teaching. ERIC.
- Desimone, L. M. (2009). Improving impact studies of teachers' professional development: Toward better conceptualizations and measures. *Educational Researcher*, *38*(3), 181-199. http://dx.doi.org/10.3102/0013189X08331140
- Desimone, L. M., Porter, A. C., Garet, M. S., Yoon, K. S., & Birman, B. F. (2002). Effects of professional development on teachers' instruction: Results from a three-year longitudinal study. *Educational Evaluation and Policy Analysis*, 24(2), 81-112. http://dx.doi.org/10.3102/01623737024002081
- Desimone, L. (2003). Toward a more refined theory of school effects: A study of the relationship between professional community and mathematic teaching in early elementary school. Research and Theory in Educational Administration, Greenwich, CT: Information Age.
- Elmore, R. F., & Burney, D. (1996). *Staff development and instructional improvement: Community district 2, New York City.* National Commission on Teaching & America's Future.
- Fullan, M. (1993). Change forces: Probing the depths of educational reform. Psychology Press.

- Garet, M. S., Porter, A. C., Desimone, L., Birman, B. F., & Yoon, K. S. (2001). What makes professional development effective? Results from a national sample of teachers. *American Educational Research Journal*, 38(4), 915-945. http://dx.doi.org/10.3102/00028312038004915
- Guskey, T. R. (2003). What makes professional development effective? *Phi Delta Kappan*, 84(10), 748-750. http://dx.doi.org/10.1177/003172170308401007
- Hargreaves, A., & Fullan, M. G. (1992). Understanding teacher development. ERIC.
- Kennedy, M. (1998). Form and substance in inservice teacher education. Research monograph.
- Lawless, K. A., & Pellegrino, J. W. (2007). Professional development in integrating technology into teaching and learning: Knowns, unknowns, and ways to pursue better questions and answers. *Review of Educational Research*, 77(4), 575-614. http://dx.doi.org/10.3102/0034654307309921
- Lieberman, A. (1996). Creating intentional learning communities. Educational Leadership, 54(3), 51-55.
- Little, J. W. (1993). Teachers' professional development in a climate of educational reform. *Educational Evaluation and Policy Analysis*, 15(2), 129-151. http://dx.doi.org/10.3102/01623737015002129
- Loucks-Horsley, S., & Matsumoto, C. (1999). Research on professional development for teachers of mathematics and science: The state of the scene. *School Science and Mathematics*, 99(5), 258-271. http://dx.doi.org/10.1111/j.1949-8594.1999.tb17484.x
- Loucks-Horsley, S., Styles, K., & Hewson, P. (1996). Principles of effective professional development for mathematics and science education.
- Lovat, T., Davies, M., & Plotnikoff, R. (1995). Integrating research skills development in teacher education. *Australian Journal of Teacher Education*, 20(1), 4. http://dx.doi.org/10.14221/ajte.1995v20n1.4
- Lu, M. T. P., Ward, H. C., Overton, T., & Shin, Y. (2014). The Synergetic Approach to Effective Teachers' Research Education: An Innovative Initiative for Building Educational Research Capacity in a Hispanic-Serving Institution. *Journal of Hispanic Higher Education*, 1-16. http://dx.doi.org/10.1177/1538192714536188
- Penuel, W. R., Fishman, B. J., Yamaguchi, R., & Gallagher, L. P. (2007). What makes professional development effective? Strategies that foster curriculum implementation. *American Educational Research Journal*, 44(4), 921-958. http://dx.doi.org/10.3102/0002831207308221
- Richardson, V. (1996). The role of attitudes and beliefs in learning to teach. *Handbook of Research on Teacher Education*, 2, 102-119.
- Rudduck, J. (1985). Teacher research and research-based teacher education. *Journal of Education for Teaching*, 11(3), 281-289. http://dx.doi.org/10.1080/0260747850110305
- Shields, P. M., Marsh, J. A., & Adelman, N. E. (1998). Evaluation of NSF's statewide systemic initiatives (SSI) program: The SSIs' impacts on classroom practice.
- Shulman, L., & Sparks, D. (1992). Merging content knowledge and pedagogy: An interview with Lee Shulman. *Journal of Staff Development*, *13*(1), 14-16.
- Stafford, J. T. (2006). The importance of educational research in the teaching of history. *Canadian Social Studies*, 40(1).
- Supovitz, J. A., & Turner, H. M. (2000). The effects of professional development on science teaching practices and classroom culture. *Journal of Research in Science Teaching*, 37(9), 963-980. http://dx.doi.org/10.1002/1098-2736(200011)37:9<963::AID-TEA6>3.0.CO;2-0
- Sykes, G. (1996). Reform OF and AS professional development. Phi Delta Kappan, 77(7), 464-467.
- Thompson, C. L., & Zeuli, J. S. (1999). The frame and the tapestry: Standards-based reform and professional development. *Teaching as the Learning Profession: Handbook of Policy and Practice*, 341-375.
- Weiss, I. R., Banilower, E. R., & Shimkus, E. S. (2004). *Local systemic change through teacher enhancement: Year nine cross-site report.* Chapel Hill, NC: Horizon Research.
- Weiss, I. R., Montgomery, D. L., Ridgway, C. J., & Bond, S. L. (1998). *Local systemic change through teacher enhancement: Year three cross site report*. Chapel Hill, NC: Horizon Research, Inc.

Copyrights

Copyright for this article is retained by the author(s), with first publication rights granted to the journal.

This is an open-access article distributed under the terms and conditions of the Creative Commons Attribution license (http://creativecommons.org/licenses/by/3.0/).