Gamification to Engage Clinicians in Registering Data: A Randomized Trial

Sara R C Driessen¹, Pascal Haazebroek³, Wikanand Basropansingh³, Erik W. van Zwet² & Frank Willem Jansen^{1,4}

¹ Department of Gynecology, Leiden University Medical Center, Leiden, The Netherlands

² Department of Medical Statistics, Leiden University Medical Centre, Leiden, The Netherlands

³ Institute of Psychology, Leiden University, Leiden, The Netherlands

⁴ Department BioMechanical Engineering, Delft University of Technology, Delft, The Netherlands

Correspondence: Frank Willem Jansen, MD, PhD, Department of Gynecology minimally invasive surgery, Leiden University Medical Center. PO Box 9600, 2300 RC Leiden, The Netherlands. Tel: 31-71-526-2871. E-mail: f.w.jansen@lumc.nl

Received: June 21, 2016Accepted: July 22, 2016Online Published: August 25, 2016doi:10.5539/gjhs.v9n4p240URL: http://dx.doi.org/10.5539/gjhs.v9n4p240

Abstract

Objective: To determine the effect of additional gamification elements in a web-based registry system in terms of engagement and involvement to register outcome data, and to determine if gamification elements have any effect on clinical outcomes.

Methods: Randomized controlled trial for gynecologists to register their performed laparoscopic hysterectomies (LH) in an online application. Gynecologists were randomized for two types of registries. Both groups received access to the online application; after registering a procedure, direct individual feedback on surgical outcomes was provided by showing three proficiency graphs. In the intervention group, additionally gamification elements were shown. These gamification elements consisted of points and achievements that could be earned and insight in monthly collective scores. All gamification elements were based on positive enforcement.

Results: A total of 71 gynecologists were randomized and entered a total of 1833 LH procedures. No significant difference was found between the groups in terms of engagement and involvement on a 5-point Likert scale, respectively 2.34 ± 0.87 versus 2.56 ± 1.05 and 3.63 ± 0.57 versus 3.33 ± 1.03 for the intervention versus the control group (p>0.05). The intervention group showed longer operative time than the control group (108±42 vs. 101±34 minutes, p=0.04), no other differences were found in terms of surgical outcomes.

Conclusions: The addition of gamification elements in a registry system did not enhance the engagement and involvement of clinicians to register their clinical data. Based on our results, we advise that registry systems for clinical data should be as simple as possible with the focus on the main goal of the registry.

Keywords: clinical data, engagement, gamification, quality, registration, registry system

1. Introduction

The administrative responsibilities of clinicians are currently much to complain about and the struggle to balance this "paperwork" burden with the clinical care is cumbersome. Clinicians are increasingly imposed to register a wide range of data that is intended to use for quality assessment. It is shown that on average a doctor spends around 17% of working hours on his/her administrative responsibilities only, and this percentage is even increasing (Woolhandler & Himmelstein, 2014).

However, the use of registered clinical data for auditing is recognized as an important tool for quality improvement (van Leersum et al., 2013; Maruthappu, Trehan, Barnett-Vanes, McCulloch, & Carty, 2015; Ivers et al., 2012). Therefore, since the improvement of patient safety and quality of care are both high on the international political agenda, the registration of clinical data is indispensable in the current duties of a clinician (Dreyer & Garner, 2009). Besides, this data collection is also needed to support the possibility to conduct clinical research studies. As incomplete or incorrect data is not usable for the assessment of quality or for conducting clinical research, it is essential to engage and motivate clinicians to register.

In this context, gamification elements may offer opportunities to motivate and engage doctors to participate in medical registries. Gamification can be explained as the use of game elements and techniques in existing applications or in nongame contexts, to motivate and engage users with a system (Morris, Croker, Zimmerman, Gill, & Romig, 2013). Gamification focuses on making necessary and annoying tasks more enjoyable through a positive approach (Dithmer et al., 2015). During the last few years gamification is used within a broad variety of domains, such as finance, health, education, news and entertainment, for example by the earning of badges, points and achievements when completing specific tasks (Deterding, Dixon, Khaled, & Nacke, 2011). In a similar vein, serious gaming is increasingly used to train doctors technical and non-technical skills relevant to the surgical field (Graafland, Schraagen, & Schijven, 2012). To note, gamification and serious gaming are two different concepts, but show many similarities. Serious gaming refers to games for non-entertainment purposes whereas gamification refers to the use of elements from games in non-game contexts (Deterding et al., 2011).

Despite the increased popularity of gamification, to the best of our knowledge, this strategy had not been used yet in the context of medical research to motivate an engage physicians participating in medical studies, and even more interesting, on the impact on clinical outcomes. However, recent studies showed that the use of gamification impacted residents' engagement in simulation training, and motivated heart patients as a part of a rehabilitation program (Kerfoot & Kissane, 2014: Dithmer et al., 2015). Furthermore, it is noted that the impact of gamification in health-related contexts has achieved significant results (Pereira, Duarte, Rebelo, & Noriega, 2014). Therefore, the introduction of gamification elements could potentially be helpful to motivate clinicians to register their data completely and correctly. In this light, it is well known that providing audit and feedback to the clinician leads to improvements in professional practice. Audit and feedback is defined as a summary of clinical performance over a specified period of time preferably leading to clinical actions (Ivers et al., 2012). However, there is lack of knowledge about what kind of feedback is most effective to increase insight in personal performance and to increase engagement to register medical data (Ivers et al., 2012; Maruthappu et al., 2015). The high workload of surgeons is a main reason for non-participation in medical registries and aspects such as lack of support and feedback, but also lack of rewards and recognition are cited as reasons to not participate in medical registries (Albers & Sedler, 2004; Rahman et al., 2011). Hypothetically, the addition of gamification elements in the provision of feedback could enhance the effect of feedback because of the positive enforcement of gamification.

The aim of this study is to determine the effect of additional gamification elements in a web-based registry system for laparoscopic hysterectomy (LH) in terms of engagement and involvement of gynecologists to register their outcome data and to determine if gamification elements have any effect on clinical outcomes.

2. Methods

2.1 Design and Participants

The CONsolidated Standards of Reporting Trials (CONSORT) statement was followed to describe the design of the study (Schulz, Altman, & Moher, 2010). All Dutch gynecologists who perform laparoscopic hysterectomy (LH) were eligible for participation and were asked to register all their consecutive LHs between April 2014 and November 2015 at a newly introduced web-based application, https://www.QUSUM.org (QUality indicator of surgical performance in minimally invasive surgery).

Gynaecologists were recruited by a personal email invitation. A study notification in the NTOG (Dutch Journal of obstetrics and gynaecology) and an email newsletter through the WGE (Working Group Gynecologic Endoscopy) were published to increase the number of participants.

2.2 Interventions

2.2.1 Control Group

Participants assigned to the control group received access to the web-based application. Directly after entering a LH procedure, feedback on surgical outcomes was provided by showing three cumulative Observed minus Expected proficiency graphs for three surgical outcomes (blood loss, operative time and complications) (Figure 1). These graphs provided the surgeon with immediate individual feedback.

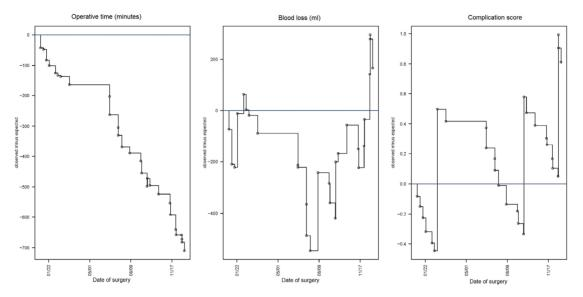


Figure 1. The individual, direct feedback graphs as provided to participants from both groups in the study

Explanation of graphs: If a surgeon performed better than expected, the line drops. If a surgeon performed worse than expected, the line rises. The y-axis shows the cumulative difference of the surgical performance compared to the benchmark.

2.2.2 Intervention Group

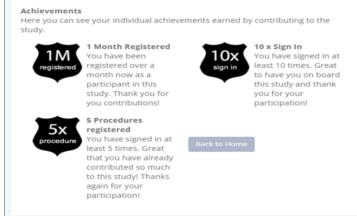
The intervention group also received access to the web-based application. Besides the individual, immediate feedback graphs as well gamification elements were shown (Figure 2 and Figure 3(A, B, C, D, and E)).

QUSUM QUality indication for SUrgical performance in Minimally invasive surgery	QUSUM Collective [®] Sc	ores (Jul 2014)	ð 20	② 12	§ 63
Home					
& New procedure					
Procedures					
▷ Reflections					0
📾 Graphs					
Monthly comparisons of QUSUM Collective Scores					
🌢 User profile					
🕒 Sign out					
Need help? Please take a look at the help page.					
Recent QUSUM Collective Activity					
New procedure registered 5 Days, 1 Hour, 47 Minutes ago		6 +6 🕑 +4 🖇	7 +2		
New procedure registered 5 Days, 2 Hours, 15 Minutes ago		₽ +1			
New procedure registered 5 Days, 2 Hours, 20 Minutes ago		6 +6 O +4 S	7 +2		
New procedure registered 5 Days, 2 Hours, 23 Minutes ago		♦ +1 ♀ +2			
New procedure registered 5 Days, 3 Hours, 3 Minutes ago		♀ +1			

Figure 2. Homepage QUSUM application (https://www.QUSUM.org) as seen by users randomized in the intervention group

All gamification elements are explained in Figure 3. Participants randomized in the control group had no access to these gamification elements: *QUSUM collective scores, monthly comparisons of QUSUM Collective Scores, Achievements, Recent QUSUM Collective Activities (Activity tracker).*

А Recent QUSUM Collective Activity New procedure registered 5 Days, 1 Hour, 51 Minutes ago **♦** +6 **④** +4 **♀** +2 New procedure registered 5 Days, 2 Hours, 20 Minutes ago Ŷ +1 **♦** +6 **④** +4 **♀** +2 New procedure registered 5 Days, 2 Hours, 24 Minutes ago New procedure registered 5 Days, 2 Hours, 28 Minutes ago **1** +1 **2** +2 New procedure registered 5 Days, 3 Hours, 7 Minutes ago **\$** +1 В Thank you for registering this procedure! By registering procedures you contribute information to this study (Q). If your performance is above average you acquire points for saving blood (\blacklozenge) or time (\bigcirc). These points are added to the QUSUM Collective Scores as depicted in the top right corner of the screen. With this procedure you have contributed: С **QUSUM Collective[®] Scores** (Dec 2015) **6** 5 **2** 3 **2** 2 D



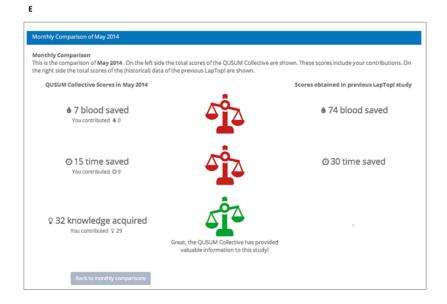


Figure 3. Gamification elements used in QUSUM application

A. Activity tracker, showing the latest contributions to the QUSUM study by the participants in the intervention group. Here, participants are able to see that other participants (from the intervention group) are contributing to the total score.

B. After register a new procedure, a message pops-up that shows how many points the participant had earned by registering this very procedure.

C. The user is part of the QUSUM collective (represents the scores of all registered procedures of all participants). When the user performs better than expected, a contribution is made to the collective scores.

D. Overview of personal achievements.

E. Monthly comparison of QUSUM Collective Score; when the QUSUM collective (i.e., all participants in the intervention group) performs better than the national benchmark this is indicated by a green scale, when the collective performs worse this is indicated by a red scale.

The gamification elements were developed by experts from the Institute of Psychology, Leiden University, and were selected to induce competition, motivation and collaboration based on positive enforcement. They consisted of three key components; 1. points that could be earned when there was registered procedure had less blood loss and/or less operative time than what could be expected based on the case mix, and points for the contribution of knowledge to the study (i.e., by providing additional information concerning the procedure, Figures 3A, 3B and 3C), 2. Participants could earn individual achievement badges for their general contribution by registering procedures (Figure 3D) and, 3. Insight in a monthly collective score which represented the aggregate scores of all registered procedures per month of all participants in the intervention group. Each month the scores of the QUSUM collective were compared with existing national benchmark data (Figures 3C and 3E). In addition to these key components, an activity tracker showing the latest contributions of all participants was visible at the homepage (Figure 3A). Also, after entering a procedure, a message popped-up showing how many points the participant had earned (Figure 3B).

The application complied with NEN 7510 standards (Dutch certification regarding informatics and security in the healthcare field) and was approved by the privacy officer at Leiden University Medical Center. Since no identifiable patient data was requested, this study was exempted from approval by our Institutional Review Board at Leiden University Medical Center.

2.3 Outcome Measure

The primary outcomes of this study were engagement and involvement of participants to register their procedures, which were assessed by the use of a web-based survey. This survey was developed by the Institute of Psychology at Leiden University and was send to all participants at the end of the study period (November 2015). A Likert scale of 1 to 5 was used (never to always, never to a great deal, not at all too very, not at all to always). It is shown that different types of motivation can be most objectively answered using Likert-scales (Ryan & Connell, 1989). Furthermore, involvement and engagement were assessed by the behavior of users as logged by the application (e.g., number of login sessions, number of active views of features of the application). Furthermore, during initial registration, the users were asked to rate their motivation to participate in this study on a Likert scale 1 to 5 (e.g., very low to very high), to enter the number of LH's performed yearly (their annual surgical volume), to enter the total amount of LH performed during their career (their experience) and to enter the number of years they were performing LH's (Table 1).

As secondary outcome was selected; the effect of the gamification elements on the surgical performance, which was defined as operative time, intraoperative blood loss, and complications. Operative time was described as the number of minutes between the first incision and insertion of the final stitch, blood loss was measured in millilitres, and complications were registered as determined by the Dutch Society of Obstetricians and Gynecologists (Twijnstra, Zeeman, & Jansen, 2010).

	All participants N=71, Mean (SD)	Gamification group N=37, Mean (SD)	Control group N=34, Mean (SD)	P value
Total number of entered procedures	27.5 (23.1)	27.4 (18.2)	27.6 (27.5)	0.98
Initial study motivation of users ^a	3.9 (0.7)	4.0 (0.83)	3.9 (0.92)	0.22
Years of experience ^b	6.0 (4.3)	5.3 (3.6)	6.8 (4.9)	0.15
Surgeon's annual volume c	28.7 (10.7)	27.2 (11.2)	30.4 (10.1)	0.21
Surgeon's experience ^d	150.9 (137.3)	129.7 (108.4)	173.9 (161.6)	0.18

Table 1. Baseline characteristics of participants

^aLikert scale 1 to 5 (very low to very high);

^b The number of years performing laparoscopic hysterectomies;

^c The number of laparoscopic hysterectomies performed yearly;

^d The total amount of laparoscopic hysterectomies performed during their career.

2.4 Sample Size

A prospective sample size calculation was not applicable for this study, since the intent was to include as many gynecologists as possible. We consider a retrospective sample size calculation as arbitrary.

2.5 Randomization

During initial registration participants were randomly assigned to either the control or the intervention group using computer-generated randomization. Block center randomization was applied, meaning that gynecologists from the same center were allocated in the same group, in order to avoid notification of the other study condition when discussing results with direct colleagues. Participants were included for analysis when at least one procedure was entered in the application.

2.6 Statistical Methods

For the statistical analysis, SPSS version 22 (IBM Corp., Armonk, NY) was used. Mean values of surgical outcomes were calculated with their standard deviation (SD). Differences were statistically significant at p < 0.05.

To account for clustering of data from multiple entered procedures by a single surgeon, generalized estimation equations were used for the analyses of differences of surgical outcome between the two groups. Logistic regression was used to analyse the difference between the groups with respect to their activity on the application. Dependent variables used in this model included total number of entered procedures and study motivation of users. The questionnaire regarding engagement and involvement consisted of multiple subscales, measured on a 5-point Likert scale. For each subscale the Kaiser-Meyer-Olkin (KMO) measure was used to assess the general factor structure. Then, for each subscale that met the KMO criterion of>0.5, a factor analysis was performed to assess which items to include in the subscale. Items with factor load<.30 were removed. Finally, the reliability of each subscale was calculated using Cronbach's Alpha. We adopted the threshold value of .70 or above to consider the subscale as reliable. In order to assess the influence of condition on the various subscales, a MANOVA was conducted.

3. Results

From April 2014 to November 2015, a total of 71 Dutch gynecologists enrolled in the study and entered one or more LH procedures. Of the participants, 37 gynecologists were randomized in the gamification group and 34 participants in the control group. A total of 53 participants (75%) completed the survey, of which 28 of the gamification group and 25 of the control group (Figure 4).

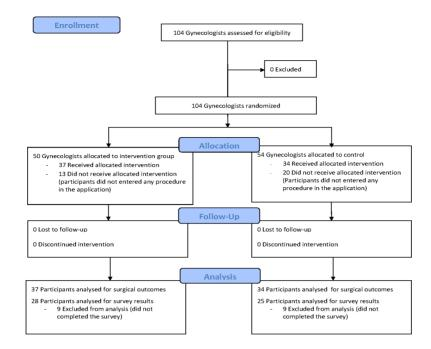


Figure 4. Flowdiagram of participants

A total of 1833 LHs were registered. The mean \pm SD number of entered procedures of participants was 27.5 \pm 23.1 (Table 1). Surgical volume and experience of both groups is shown in Table 1.

3.1 Engagement

The observed mean (\pm SD) for the engagement subscale was 2.44 \pm 0.96 for all participants combined (Table 2). No significant difference was found between the two groups; 2.34 \pm 0.87 for the intervention group versus 2.56 \pm 1.05 for the control group (p=0.41).

Table 2.	Engagement and	Involvement	outcomes

Survey question per domain	All participants, Mean (SD)	Gamification group, Mean (SD)	Control group, Mean (SD)	P value
Domain engagement	2.44 (0.96)	2.34 (0.87)	2.56 (1.05)	0.41
How often, while performing a LH, do you think about the outcomes shown in the QUSUM graphs? ^a	1.91 (1.2)	1.58 (0.96)	2.19 (1.3)	
How often, while registering a LH into the QUSUM application, do you think about the QUSUM graphs? ^a	3.25 (1.5)	3.06 (1.4)	3.41 (1.5)	
Outside of performing and registering LH's, how often do you think about the QUSUM graphs? ^a	2.07 (1.1)	1.68 (0.9)	2.41 (1.1)	
In general, during your participation in the QUSUM study, how much have you talked about the QUSUM study with your colleagues? ^b	3.09 (1.1)	3.10 (1.0)	3.08 (1.2)	
Domain Involvement	3.49 (0.8)	3.63 (0.57)	3.33 (1.03)	0.19
Do you think that the QUSUM study will improve the surgical outcomes for LH in general? $^{\circ}$	3.26 (1.0)	3.26 (0.9)	3.27 (1.7)	
Do you think it is important to contribute to the QUSUM study? $^{\circ}$	3.96 (1.0)	4.16 (0.8)	3.78 (1.1)	
Do you strive to score above average on the surgical outcomes as shown in the QUSUM graphs (operative time, blood loss, and complications)? ^d	3.54 (1.2)	3.65 (0.9)	3.46 (1.5)	

Likert scale 1 to 5 (never to always a, never to a great deal b, not at all to very c, Not at all to always d.

3.2 Involvement

For the involvement subscale a score of 3.49 ± 0.83 was observed for all participants combined (Table 2). No significant difference was found between the two groups, respectively 3.63 ± 0.57 versus 3.33 ± 1.03 for the intervention and the control group (p=0.19). The majority of both groups considered the contribution to the QUSUM study as (very) important (Likert scale of 3.96 ± 1.0).

3.3 Activity on Application

No significant difference for any activity on the application was observed between the two groups (Table 3). A mean of 22.2±18.8 login sessions was observed for all participants combined.

	All participants N=71, Mean (SD)	Gamification group N=37, Mean (SD)	Control group N=34, Mean (SD)	P value	95% confidence interval of the difference
Number of login sessions	22.2 (18.8)	22.9 (18.2)	21.5 (19.8)	0.53	-7.6 - 10.4
Number of active views of individual feedback graphs	3.1 (4.0)	2.5 (2.4)	3.8 (5.3)	0.59	-3-3 - 0.64
Number of active views of list of entered procedures	22.6 (30.1)	19.4 (20.0)	26.1 (38.2)	0.96	-21.5 - 8.0

Table 3. Activity on application

3.4 Surgical Outcomes

A significant difference was observed for mean (\pm SD) operative time. The intervention group showed longer operative time (108 \pm 42 minutes) than the control group (101 \pm 34 minutes) (p=0.039). For blood loss and complications no significant difference was observed between the two groups, 122 \pm 164 vs. 144 \pm 173 mL and 4.8 vs. 8.7%, for respectively the intervention and control group (Table 4).

Table 4. Surgical outcomes of entered procedures per randomized group

	All procedures	Comification group N-022	Control group N-011	Develope
	N=1833	Gamification group, N=922	Control group, N=911	P value
Operative time min, mean (SD)	104.4 (38.5)	107.8 (42.1)	101.0 (34.0)	0.04
Blood loss mL, mean (SD)	132.8 (172.9)	122.1 (164.0)	143.6 (172.8)	0.27
Complication rate	6.7%	4.8%	8.7%	0.29
BMI, mean (SD)	28.5 (11.6)	28.4 (12.8)	28.5 (10.1)	0.82
Uterine weight gram, mean (SD)	214.9 (205.5)	220 (201.8)	209 (208)	0.46

3.5 Ease of Use of Application

A significant difference was observed regarding the clearness of the possibilities of the QUSUM application. Participants in the intervention group, who used the application with gamification elements showed lower scores (3.65 ± 1.2) than the control group (4.24 ± 0.7) (p=0.019) (Table 5). Overall, registering procedures in the applications is considered for the majority of users as (very) easy (4.46±0.7). The individual, direct feedback graphs for surgical outcomes (Figure 1), which are provided in both groups, are considered clear (overall score of 3.56 ± 1.2) and useful (overall score 3.79 ± 1.1).

Table 5. Ease of use of application

Survey questions	All participants, Mean (SD)	Gamification group, Mean (SD)	Control group, mean (SD)	P value
Have the possibilities of the QUSUM application (registering, reviewing own procedures, etc.) been clear to you? a	3.97 (1.0)	3.65 (1.2)	4.24 (0.7)	0.02
Registering LH's in the QUSUM application is (very difficult to very easy) b	4.46 (0.7)	4.48 (0.7)	4.43 (0.6)	0.75
Has it been clear to you how to interpret the QUSUM graphs of surgical outcomes (operative time, blood loss, and complications)? ^{<i>a</i>}	3.56 (1.2)	3.39 (1.3)	3.70 (1.2)	0.30
Do you consider the QUSUM graphs of surgical outcomes (operative time, blood loss, and complications) as provided by the QUSUM application useful? c	3.79 (1.1)	3.62 (1.2)	3.95 (1.0)	0.22

Likert scale 1 to 5 (Not at all to completely a, very difficult to very easy b not at all to very much c.

4. Conclusions

The addition of gamification elements in a registry system did not enhance the engagement and involvement of clinicians to register their clinical data. In addition, our results showed that the features of the application were significantly less clear for the users in the gamification group, which can be explained by the fact that this version of the application consisted of many more elements that need to be understood. This may suggest that easiness and simplicity of an application is more important to engage users. Furthermore, if we look at surgical outcomes, we observed a significant difference in operative time in favor of the group without gamification elements. Therefore, our results demonstrated that the addition of gamification elements did not show any advantages and may even imply that the gamification elements could distract users from the primary goal of the application, which is the provision of direct feedback to the surgeon.

In general, the application introduced in this study was rated as very useful and (very) easy to use by the majority of participants (Table 4). Therefore, we recommend that registries should be simple and exclusively collect data that is truly relevant and usable. In addition, we assume that gamification elements will also be distracting in more comprehensive registry systems.

Another important result is that the majority of users believe it is important to contribute to a study and consider that the registration of procedures in the application has positive impact on their clinical performances (Table 2). This suggests that the participating clinicians are already aware about the necessity of registering clinical data, and therefore, the focus should be placed on making this easier and less comprehensive for them. Furthermore, to reduce the extensive administrative workload of clinicians, a future development of new registries should be the possibility to implement these in existing data systems.

Strength of our study is the fact that this is, in our knowledge, the first study that determined the effect of gamification elements in a randomized control design study. Considering the current extensive administrative workload for clinicians this is an interesting topic (Woolhandler & Himmelstein, 2014) and attempts to make registries more fun and more easy for clinicians are increasingly relevant. Although we conducted our study with the use of a registry application for laparoscopic hysterectomy, we consider our results to be generalizable to registries of other kinds of procedures and specialties.

The benefits of additional gamification elements are previously demonstrated in other domains of healthcare (e.g., simulation training for residents and patient engagement to rehabilitation) (Kerfoot & Kissane, 2014; Dithmer et al., 2015). However, unexpectedly, our study did not show any benefits from the applied gamification elements in the domain of doctor's engagement and involvement to register clinical data. In comparison to other fields, the use of gamification elements in medical (research) registries has several limitations regarding the choice of elements. As privacy issues limit the boundaries of possibilities in gamification, we also must be careful with the use of elements, which are considered to be fun respecting patient related outcomes. Furthermore, in many cases the financial resources are limited to properly design a registry system and their gamification elements.

A possible limitation of our study could be the fact that the used gamification elements were not intuitive enough for users to understand, which could result in the opposite effect of their initial goal. A potential solution for this problem is to instruct all users first about the exact meaning of the gamification elements. However, this will shift the accent to games instead of registration. And in daily practice this is probably a mission impossible, since we will all recognize the fact that reading of a detailed guideline and/or instruction is cumbersome and annoying for clinicians. Therefore, we consider that gamification elements can only have a chance of success, when the meaning is completely intuitive and no detailed explanation required. Another potential weakness is the relatively low number of participants, however since the participants entered more than 1800 procedures they were sufficiently exposed to the gamification elements.

Much research has demonstrated the positive impact of feedback on clinical outcomes and professional practice (Ivers et al., 2012; Maruthappu et al., 2015; Foy et al., 2005; Trehan, Barnett-Vanes, Carty, McCulloch, & Maruthappu, 2015). Therefore, another possible explanation of our results might be the following: the individual, immediate feedback graphs on surgical outcomes, which were shown in both groups (Figure 1), may already have provided enough positive enforcement to involve users. As a consequence, no difference between the groups was observed.

With this study we investigated the question, how to make a registry system more attractive for clinicians to register data. To conclude, our study showed that the addition of gamification elements in a registry did not affect engagement and involvement of clinicians. Based on our results, we advise that registry systems for clinical data should be as simple as possible with the focus on the main goal of the registry. This is especially true considering the increased pressure to register a large amount of (clinical) data currently; irrelevant features, which can distract users from the primary task, should therefore be minimized.

Funding

This study received no funding.

Acknowledgements

The authors thank all the participating gynecologists who registered their procedures during the study period and Alexander Verhaar, MSc for helping develop the gamification elements. All participating gynecologists and MSc Verhaar received no compensation for their contributions.

Competing Interests Statement

The authors declare that there is no conflict of interests regarding the publication of this paper.

References

- Albers, L. L., & Sedler, K. D. (2004). Clinician perspectives on participation in research. J. Midwifery Womens Health, 49, 47-50.
- Deterding, S., Dixon, D., Khaled, R., & Nacke, L. (2011). From game design elements to gamefulness: Defining "gamification". *MindTrek*, (11), 28-30. Ref Type: Journal (Full). http://dx.doi.org/10.1145/2181037. 2181040
- Dithmer, M. et al. (2015). "The Heart Game": Using Gamification as Part of a Telerehabilitation Program for Heart Patients. *Games.Health J*, *5*, 1-7.
- Dreyer, N. A., & Garner, S. (2009). Registries for robust evidence. *JAMA., 302*, 790-791. http://dx.doi.org/10. 1001/jama.2009.1092
- Foy, R., Eccles, M. P., Jamtvedt, G., Young, J., Grimshaw, J. M., & Baker, R. (2005). What do we know about how to do audit and feedback? Pitfalls in applying evidence from a systematic review. *BMC Health Serv Res, 5*, 50. http://dx.doi.org/10.1186/1472-6963-5-50
- Graafland, M., Schraagen, J. M., & Schijven, M. P. (2012). Systematic review of serious games for medical education and surgical skills training. *Br J Surg*, *99*, 1322-1330. http://dx.doi.org/10.1002/bjs.8819
- Ivers, N., Jamtvedt, G., Flottorp, S., Young, J. M., Odgaard-Jensen, J., French, S. D., ...Oxman, A. D. (2012). Audit and feedback: Effects on professional practice and healthcare outcomes. *Cochrane Database Syst Rev*, 6, CD000259. http://dx.doi.org/10.1002/14651858.CD000259.pub3
- Kerfoot, B. P., & Kissane, N. (2014). The use of gamification to boost residents' engagement in simulation training. *JAMA Surg*, 149, 1208-1209. http://dx.doi.org/10.1001/jamasurg.2014.1779
- Maruthappu, M., Trehan, A., Barnett-Vanes, A., McCulloch, P., & Carty, M. J. (2015). The impact of feedback of

surgical outcome data on surgical performance: a systematic review. World J Surg, 39, 879-889. http://dx.doi.org/10.1007/s00268-014-2897-0

- Morris, B. J., Croker, S., Zimmerman, C., Gill, D., & Romig, C. (2013). Gaming science: The "Gamification" of scientific thinking. *Front Psychol.*, *4*, 1-16. http://dx.doi.org/10.3389/fpsyg.2013.00607
- Pereira, P., Duarte, E., Rebelo, F., & Noriega, P. (2014). A Review of Gamification for Health-Related Contexts. Design, User Experience, and Usability 8518, 742-753. Ref Type: Generic. http://dx.doi.org/10.1007/ 978-3-319-07626-3_70
- Rahman, S., Majumder, M. A., Shaban, S. F., Rahman, N., Ahmed, M., Abdulrahman, K. B. et al. (2011). Physician participation in clinical research and trials: Issues and approaches. *Adv Med Educ Pract*, 2, 85-93. http://dx.doi.org/10.2147/AMEP.S14103
- Ryan, R. M., & Connell, J. P. (1989). Perceived locus of causality and internalization: Examing reasons for acting in two domains. *Journal of Personality and Social Psychology*, 57, 749-761. Ref Type: Generic. http://dx.doi.org/10.1037/0022-3514.57.5.749
- Schulz, K. F., Altman, D. G., & Moher, D. (2010). CONSORT 2010 statement: Updated guidelines for reporting parallel group randomised trials. *BMJ*, *340*, c332. http://dx.doi.org/10.1136/bmj.c332
- Trehan, A., Barnett-Vanes, A., Carty, M. J., McCulloch, P., & Maruthappu, M. (2015). The impact of feedback of intraoperative technical performance in surgery: A systematic review. *BMJ Open*, 5, e006759. http://dx.doi.org/10.1136/bmjopen-2014-006759
- Twijnstra, A. R., Zeeman, G. G., & Jansen, F. W. (2010). A novel approach to registration of adverse outcomes in obstetrics and gynaecology: A feasibility study. *Qual Saf Health Care, 19*, 132-137. http://dx.doi.org/10. 1136/qshc.2008.030833
- van Leersum, N. J., Snijders, H. S., Henneman, D., Kolfschoten, N. E., Gooiker, G. A., Ten Berge, M. G., ... Tollenaar, R. A. E. M. (2013). The Dutch surgical colorectal audit. *Eur J Surg Oncol*, 39, 1063-1070. http://dx.doi.org/10.1016/j.ejso.2013.05.008
- Woolhandler, S., & Himmelstein, D. U. (2014). Administrative work consumes one-sixth of U.S. physicians' working hours and lowers their career satisfaction. *Int J Health Serv.*, 44, 635-642. http://dx.doi.org/10. 2190/HS.44.4.a

Copyrights

Copyright for this article is retained by the author(s), with first publication rights granted to the journal.

This is an open-access article distributed under the terms and conditions of the Creative Commons Attribution license (http://creativecommons.org/licenses/by/4.0/).