Effective Dose Radon 222 of the Tap Water in Children and Adults People; Minab City, Iran

Yadolah Fakhri¹, Morteza Kargosha¹, Ghazaleh Langarizadeh², Yahya Zandsalimi³, Leila Rasouli Amirhajeloo⁴, Mahboobeh Moradi⁵, Bigard Moradi⁶ & Maryam Mirzaei⁷

Correspondence: Maryam Mirzaei, Research Center for Non-Communicable Disease, Jahrom University of Medical Sciences, Jahrom, Iran. E-mail: Maryammirzaei32@yahoo.com

Received: June 19, 2015 Accepted: July 10, 2015 Online Published: August 31, 2015 doi:10.5539/gjhs.v8n4p234 URL: http://dx.doi.org/10.5539/gjhs.v8n4p234

Abstract

²²²Rn is a radioactive, odorless, and colorless element which has a half-life of 3.83 days. One of ²²²Rn main resources are Groundwater (wells, springs, etc.). Hence, the use of groundwater with high concentration of ²²²Rn can increase the risk of lung and stomach cancers. Concentration of ²²²Rn in tap water of Minab city in two temperatures 5 and 15 °C was measured by radon meter model RTM1668-2. The effective dose was calculated by equations proposed by UNSCEAR. Geometric mean concentration of ²²²Rn in drinking water was found to be 0.78±0.06 and 0.46±0.04 Bq/l at 5 and 15 °C (p value<0.05), respectively. The effective doses were 0.006 and 0.003 mSv/y for adults, and 0.011 and 0.007 mSv/y for the children, respectively (p value<0.05). Besides, the effective dose for adult through inhaling ²²²Rn at 5 and 15 °C were estimated 0.0021 and 0.0012mSv/y, respectively. Geometric mean concentration in ²²²Rn drinking water and effective dose received from drinking water and inhalation of ²²²Rn is lower than WHO and EPA standard limits. Increasing temperature of drinking water will decrease the effective dose received. Annual Effective dose received from inhalation and consumption of ²²²Rn in drinking water in children is more than adults.

Keywords: Radon 222, Effective dose, tap water, child and adults humans

1. Introduction

Radon 222 (²²²Rn) is produced as a result of decay of Radium 226 (²²⁶Ra) in Uranium 235 (²³⁵U) chain. This element is radioactive, odorless, colorless, and water soluble and has a half-life of 3.83 days (Al-Khateeb, Al-Qudah, Alzoubi, Alqadi, & Aljarrah, 2012; Ju, Ryu, & Jang, 2012). Several studies indicate that ²²²Rn indoor air concentration have a significant relationship with lung cancer (Torres-Durán, Barros-Dios, Fernández, & Ruano-Ravina, 2014). Indoor air death rate from ²²²Rn has been announced approximately 21,000 people a year, 10 times more than air pollution deaths (Environmental Protection Agency, 2010). Studies have shown that ²²²Rn, received the annual effective dose 1.3mSv/y due to natural exposure (2.4 mSv/y) to dedicate (Over 50%) (Magill & Galy, 2005). United Nations Scientific Committee on the effects of atomic radiation (UNSCEAR) has expressed exposure standard effective dose received from natural radioactive 2.5 mSv/y, which is 1 mSv/y related to ²²²Rn (Mehra and Bala, 2013; Radiation, 2000). ²²²Rn in drinking water can enter the internal organs such as the stomach and cause cancer (Somlai, Tokonami, Ishikaw, Vancsur, Gáspár, 2007; Auvinen, Salonen, Pekkanen, Pukkala, & Ilus, 2005; Alizadeh, Mahvi, & Fakhri, 2014). Also ²²²Rn inhalation can cause damage to

¹ Social Determinants in Health Promotion Research Center, Hormozgan University of Medical Sciences, Bandar Abbas, Iran

² Food and Drugs Research Center, Bam University of Medical Sciences, Bam, Iran

³ Environmental Health Research Center, Kurdistan University of Medical Sciences, Sanandaj, Iran

⁴ Department of Environmental Health Engineering, School of Public Health, Qom University of Medical Sciences, Qom, Iran

⁵ Department of Environmental Health Engineering, School of Public Health, Shahid Beheshti University of Medical Sciences, Tehran, Iran

⁶ Department of Health Public, Kermanshah University of Medical Sciences, Kermanshah, Iran

⁷ Jahrom University of Medical Sciences, Jahrom, Iran

DNA lung cells and leads to lung cancer in the population (Todorovic, Nikolov, Forkapic, Bikit, & Mrdja, 2012; Motesaddi, Fakhri, Alizadeh, Mohseni, & Jafarzadeh, 2014). European Commission and the World Health Organization has proposed concentration of ²²²Rn in the drinking water, 100 Bq/l as the standard limit (WHO, 2006). EPA 11 Bq/l, has been suggested as the maximum concentration Level (MCL) of ²²²Rn in drinking water (Environmental Protection Agency, may 2012). Many studies have shown that groundwater resources rather than surface water resources have much higher concentration of radioactive materials such as ²²²Rn (Amin, 2013; Rožmarić, Rogi, Benedik, & Štrok, 2012). The total indicative dose (TID) induced by radioactive substances (³H, ⁴⁰K, ²²²Rn) as well as those produced through ²²²Rn decayed in drinking water is reported to be 0.1 mSv/y by WHO and the European committee (Somlai at al., 2007; Todorovic at al., 2012; WHO, 2004). Due to the exit of ²²²Rn during water transfer in distribution network, water transfer from one container to another, storing and boiling water, determining the standardized effective dose induced by ²²²Rn is difficult (Ishikawa, Tokonami, Yoshinaga, & Narazaki, 2005). Hence, the effective standard level dose 0.1 mSv/y is used for the analysis. In the present study, the effective dose of ²²²Rn received by children and adult age groups in Minab drinking water was calculated.

2. Materials and Methods

2.1 Study Area

Minab city with a population of approximately 90 thousand people is located in geographic coordinates 27°06'40N and 57°05'52, at an elevation of 45 meters above sea level (Figure 1). The city is located in a hot and humid region and the water consumption per capital was high. The only water resources in this town are three deep wells (Groundwater source), the water of which is pumped out and distributed with no purification process.

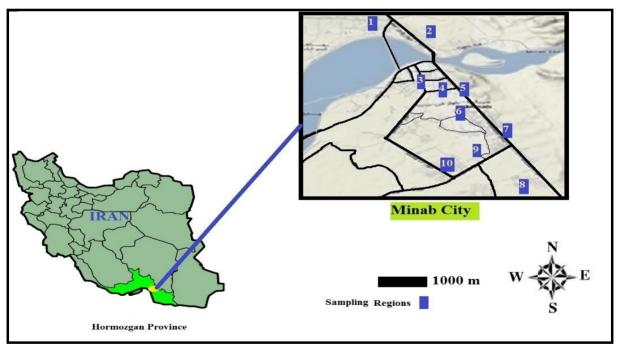


Figure 1. sampling regions of Minab in the East province of Hormozgan, Iran (2)

2.2 Sample Collection

Since the retention time of water in the distribution network is effective on the concentration of ²²²Rn (Ishikawa, Tokonami, Yoshinaga, & Narazaki, 2005), thus, the sampled locations were determined from the beginning to the end of the distribution network. For 4 consecutive months, the sampling was done in 10 regions of the town. Meanwhile, 25 samples were selected from each region. During each stage of time, a total of 250 samples, each containing 21 of city tap water were obtained from 10 regions Sampling was conducted according to the proposed method (EPA).

2.3 Measurement Concentration of ²²²Rn

Measurement of radioactive substances in water, soil and air are done in various ways, such as alpha

spectrophotometry, inductively coupled plasma/mass spectrophotometer, gamma spectrophotometry and liquid Scintillation (Rožmarić, Rogi, Benedik, & Štrok, 2012). Recently, many studies measure the concentration of ²²²Rn portable devices, such as RAD7 RTM (Mehra and Bala, 2013; Ju, Ryu, Jang, Dong, & Chung, 2012; Todorovic, Jovana Nikolov, Sofija Forkapic, Istvan Bikit, & Dusan Mrdja, 2012; Lee & Kim, 2006). Hence, in this study a model of portable alpha spectrophotometry RTM1688-2 was used to measure ²²²Rn in drinking water. To determine the effect of water temperature on the diffusion rate ²²²Rn of water, measurements was done at 5 and 15°C temperatures. According to measurement of 300 mL, after the sample size reached the intended temperature, the device was placed in a closed cycle (Figure 2). The time for balance between concentration of ²²²Rn and its decay products (daughters ²²²Rn) is 4 hour approximately (Ju, Ryu, & Jang, 2012; Mehra & Bala, 2013; Lee & Kim, 2006). Hence, the 4 hour mean concentration of ²²²Rn (Bq/l) and the initial temperature (°C) was recorded.

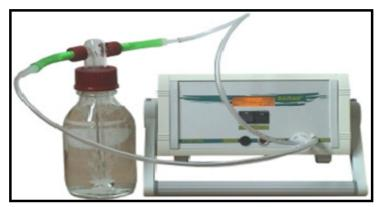


Figure. 2. Measurement water ²²²Rn levels by RTM 1688-2 device, manufactured by Sarad corporation in Germany.

2.4 Calculation of effective dose (Ingestion)

To determine ²²²Rn annual effective dose received in the stomach from water consumption, Equation 1 was used (Sarad, 2009). In this equation E: the annual effective dose received by mSv/y, K: Coefficient conversion concentration of ²²²Rn to effective dose According to mSv/Bq, KM: Annual water consumed l/y, C: the concentration of ²²²Rn depending on Bq/l and T: the period of water consumption in the study, here was 365 days (Somlai, Tokonami, Ishikawa, Vancsura, & Gáspár, 2007).

$$E=K\times C\times KM\times T \tag{1}$$

Conversion factor for adults and children were 1×10⁻⁸ Sv/Bq and 2×10⁻⁸ Sv/Bq, respectively (Amin, 2013; WHO, 2004). KM is daily consumption which is considered 2 l/d.

2.5 Calculation of the Effective Dose (Inhalation)

In order to estimate the effective dose received annually through inhaling 222 Rn of underground water, the conversion coefficient of 2.8 μ Sv.lit/Bq was used (Radiation, 2000). The annual geometric mean concentration of 222 Rn (Bq/l) was multiplied by the coefficient 2.8×10^{-3} , and the effective dose received annually through inhaling 222 Rn was estimated in mSv/y.

2.6 Statistical Analyses

Statistical analyses were done via SPSS 16, using One-way ANOVA method and correlation coefficient. The results were also stated in mean and standard deviation forms.

3. Results

Geometric mean and range of concentration of 222 Rn in drinking water was measured 0.78±0.06 Bq/l and 0.19-1.7 Bq/l at 5 °C and 0.46±0.04 Bq/l and 0.16-1.45 Bq/l at 15 °C, respectively (p value<0.05). (Tables 1 and 2).

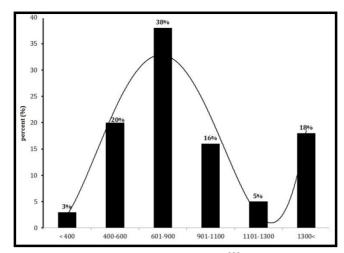
Table 1. Geometric mean (GM \pm SE), Middle, maximum and minimum concentration of 222 Rn tap water samples in the temperature of 5 °C (Bq/l) (n=250; Note 1)

Regions	Minimum	Maximum	Middle	Geometric mean
1	0.96	1.8	0.24	1.17±0.1
2	0.77	1.71	0.5	1.14±0.1
3	0.68	1.08	0.98	0.93 ± 0.08
4	0.78	1.15	0.9	0.92 ± 0.08
5	0.48	0.96	0.87	0.77 ± 0.06
6	0.65	0.89	0.76	0.72 ± 0.06
7	0.42	0.69	0.56	0.57±0.5
8	0.43	0.85	0.72	0.65±0.5
9	0.26	0.65	0.46	0.47 ± 0.4
10	0.2	0.65	0.54	0.49±0.4

Table 2. Geometric mean (GM±SE), Middle, maximum and minimum concentration of ²²²Rn drinking water samples in the temperature of 15°C (Bq/l) (n=250)

Regions	Min	Max	Middle	Geometric mean
1	0.6	1.14	0.78	0.81±0.6
2	0.54	1.45	0.76	0.86 ± 0.7
3	0.26	0.82	0.59	0.53 ± 0.4
4	0.48	0.88	0.62	0.62 ± 0.5
5	0.17	0.75	0.53	0.48 ± 0.4
6	0.19	0.75	0.47	0.43 ± 0.3
7	0.18	0.49	0.32	0.33±0.2
8	0.16	0.49	0.39	0.37±0.3
9	0.17	0.54	0.29	0.27±0.2
10	0.2	0.42	0.26	0.27±0.2

The percent of concentration frequency distributions of 222 Rn in drinking water of 10 regions of Minab city in temperatures 5 and 15 °C are shown in Figures 3 and 4. The maximum and minimum frequency distribution concentration of 222 Rn at the temperature of 5 °C was observed in the range of 0.6-0.9 Bq/l and >0.4 Bq/l, respectively. At the temperature of 15 °C, they were observed in the range of >0.4 Bq/l and 1.1-1.3 Bq/l.



Figurer 3. Percent of frequency distributions concentration of ²²²Rn Drinking water temperature in 5 °C

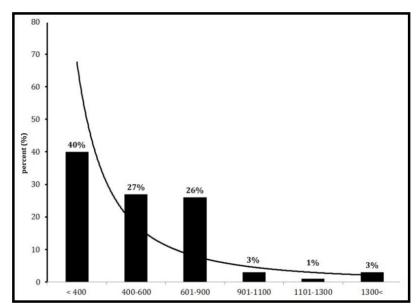


Figure 4. Percent of frequency distribution concentration of ²²²Rn in drinking water at 15 °C

The effective dose received annually through drinking water at the temperature of 5 °C in the children and adult groups was 0.011 and 0.007 mSv/y, respectively. At the temperature of 15 °C it was 0.007 and 0.003 mSv/y (p value<0.05). The effective dose received annually through inhaling 222 Rn in drinking water at the temperatures of 5 °C and 15 °C were 0.0021 and 0.0012 mSv/y, respectively (p value<0.05).

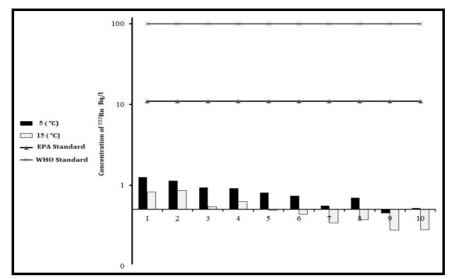


Figure 5. Geometric mean concentration of ²²²Rn drinking water in 10 regions of Minab at the temperatures of 5 °C and 15 °C

4. Discussion

Geometric mean concentration of ²²²Rn of drinking water at 5 °C (0.78±0.06 Bq/l) is greater than of 15 °C (0.46±0.04 Bq/l). P value<0.05 between concentration of ²²²Rn of drinking water in temperatures 5 and 15 °C, indicate a significant difference. Consistent with our results, several studies reduce emissions ²²²Rn where the effect of reduced water solubility was observed as the temperature increased (Yalcin, Gurler, Akar, Incirci, & Kaynak, 2011; GalipYucea & Gasparonb, 2013; Oner, Yalim, Akkurt, & Orbay, 2009).

Table 3. Range concentration of ²²² Rn in ta	p water of Minab city c	ompared with some	other cities
---	-------------------------	-------------------	--------------

Country / City	Water source	Range	References
Pakistan/Islamabad	Groundwater	25.9-158.4	(Ali, Khan, Akhter, Khan and Waheed, 2010)
Italy/Umberia	Groundwater	5.9-65.7	(Borio, Rongoni, Saetta, Desideri and Roselli, 2005)
Turkey/Amasiya	Groundwater	0.39-1.17	(Oner, Yalim, Akkurt and Orbay, 2009)
China/Bovaji	Groundwater	12-41	(Xinwei, 2006)
Iran/Tehran	Groundwater	27.7-74.3	(N.Alirezazadeh, 2005)
Iran/Minab	Groundwater	0.16-1.7	This Study

As it can be seen in Table 3, the range concentration of ²²²Rn in drinking water of Amasiya (0.39-1.17 Bq/l) is within the range concentration of ²²²Rn drinking water of Minab (0.16-1.7 Bq/l). The range concentration of ²²²Rn in drinking water of Tehran (27.7-74.3 Bq/l), Buvaji (12-41 Bq/l), Uberiya (5.9-65.7 Bq/l), and Islamabad (25.9-158.4 Bq/l) are much greater than Minab and Amasiya cities. Difference concentration of ²²²Rn in these towns (Amasiyia and Minab) may be due to different factors such as concentration of ²²²Rn in the water source, geological substrate type, water retention time and temperature during the measurement (Yiğitoğlu, Öner, Yalim, Akkurt, Okur, 2010). Groundwater resources (springs, wells, etc.) due to contact with the various layers of the earth, has more Total Dissolved Solid (TDS), including radioactive materials relative to surface waters (rivers, lakes, etc.). Layers of earth containing igneous rocks (granite) are larger, with higher concentration of radioactive material ²³⁵U (Rožmarić, Rogi, Benedik, & Štrok, 2012; Rezaei & Jalili-Majareshin, 2011). Since the ²²²Rn is the product of series of ²³⁵U decay, it can be expected that concentration in groundwater which cross from substrate type, are higher (Przylibski, Mamont-Cies'la, Kusyk, Dorda, & Kozlowska, 2004). Drinking water sources in Tehran, Buage, Umbria and Islamabad are of underground type similar to Minab and Amasia. However, concentration of 222Rn in the drinking water of Minab and Amasia is different. This could be due to differences in geological structure, measuring temperature and retention time of water. The effective dose received by

children age group at the temperature of 5 °C (0.011 mSv/y) was 1.57 times more than of that at 15 °C (0.006 mSv/y). For adults it was 2 times bigger. Since the mean concentration of 222 Rn at 5 °C (0.78±.06 Bq/l) is more than that of 15 °C (0.46±.04 Bql⁻¹), the effective dose received is higher at this temperature. The effective dose received annually by adults and children from drinking water at 5 and 15 °C was below the standard 0.1 mSv/y. The activated coefficient of converting 222 Rn to effective dose is higher in children group than adults (Somlai at al., 2007). The effective dose received from drinking water in this age group at the temperatures of 5 and 15 °C are 1.83 and 2.33 times bigger than adults'.

Table 4. Annual effective dose received by age groups of children and adults caused by the inhalation ²²²Rn and ingestion of tap water Minab (Iran) and other cities

	Annual effe	ective dose			
City / Country	Drinking water (stomach) mSv/y		Inhalation (lung) mSv/y	References	
	Childs	adults			
Minab/Iran ¹	0.011	0.006	0.0021	This study	
Minab/Iran ²	0.007	0.003	0.0012	This study	
Mashhad/Iran	-	0.00029	0.0004	(Binesh, Mohammadi, Mowlavi, & Parvaresh, 2010)	
Tehran/Iran	0.000129	0.00066	0.01	(N. Alirezazadeh, 2005)	
Bovaji/China			0.03-0.14	(Xinwei, 2006)	
Balaton/Netherlands	0.0004	0.0002		(Somlai at al., 2007)	
Australia		0.005		(Kralik, Friedrich and Vojir, 2003)	
Gotaya/Turkey	-	0.000122-0.0003	0.00014-0.00003	(Sahin, Çetinkaya, Saç, & Içhedef, 2013)	
Kastomono/ Turkey	-	$0.00032 \text{-} 0.00093^3$ $0.00049 \text{-} 0.0008^4$	-	(Yalcin at al., 2011)	

¹ 5 °C Temperatures water;

Effective dose due to inhalation of ²²²Rn from drinking water is much lower than the standard 1mSv/y effective dose due to ²²²Rn inhalation (Villalba, Sujoa, Cabrera, Jime'neza, & Villalobos, 2005). Effective dose received from ²²²Rn inhalation from drinking water at 5 °C, is 1.82 times bigger than that of temperature 15 °C. As can be seen in Table 4, the effective dose received by children (0.011 and 0.007 mSv/y) and adults (0.006 and 0.003 mSv/y) at a temperature 5 and 15 °C of drinking water of Minab city is greater than Tehran (0.000129 and 0.00066 mSv/y), Balaton (0.0004 and 0.0002 mSv/y), Mashhad (0.00029 mSv/y for adult), Australia (0.005 mSv/y for adult), Gotaya (0.000122-0.0003 mSv/y) and Kastomono (0.00032-0.00093 mSv/y in summer and 0.00049-0.0008 mSv/y in the spring). ²²²Rn concentration range in drinking water of Tehran (27.7-74.3 Bg/l) is more than Minab City (0.16-1.7 Bg/l). However, due to the low effective dose conversion factor activity (0.35×10⁻⁸Sy/Bq) and capital annual consumption of water (children 75lit and adults 100lit), a lower effective dose is received by people of Tehran (N. Alirezazadeh, 2005). Lower effective dose in other cities can be due to low concentration of ²²²Rn, conversion factors and capital water consumption. Effective dose of induced inhalation in Minab (0.0021 and 0.0012 mSv/y) is higher than cities of Mashhad (0.0004 mSv/y), Gotiya (0.00003-0.00014 mSv/y) and is lower than cities of Tehran (0.01mSv/y), and Bovaji (0.03-0.14 mSv/y). However, effective dose of inhalation activity conversion factor of Minab (2.8 μSv/y) is higher than Tehran cities and Bovaji (1.8 μSvy⁻¹) (Xinwei, 2006; N. Alirezazadeh, 2005), but due to the higher concentration of ²²²Rn in tap water, inhalation effective dose is higher in Minab city.

5. Conclusion

Geometric mean concentration of ²²²Rn in drinking water at temperatures 5 and 15 °C (0.78±0.06 and 0.46±0.04

² 15 °C Temperatures water;

³ Summer season;

⁴Spring season.

Bq/l) are lower than EPA and WHO standard limits. Annual Effective dose received from inhalation and consumption of ²²²Rn in drinking water in children is more than adults (p value<0.05). Also, effective dose received in both age groups, are much lower than EPA and WHO standard limits. Increasing the temperature reduces the effect on concentration of ²²²Rn in drinking water, followed by a reduction in received effective dose. Hence, it is recommended to reduce the effective dose received in the cities with high concentration of ²²²Rn in drinking water, water ingestion be at higher temperature.

Acknowledgments

The authors of this paper wish to express their gratitude to the chemical lab staff of Minab urban water and water-waste Company who dedicatedly cooperated in conduction of this research.

Conflict of Interest

The authors declare that there is no conflict of interests regarding the publication of this paper.

References

- Ali, N., Khan, E., Akhter, P., Khan, F., & Waheed, A. (2010). Estimation of mean annual effective dose through radon concentration in the water and indoor air of Islamabad and Murree. *Radiation Protection Dosimetry*, 141, 183-191. http://dx.doi.org/10.1093/rpd/ncq160
- Alirezazadeh, N. (2005). Radon concentrations in public water supplies in Tehran and evaluation of radiation dose. *Iran. J. Radiat. Res*, 3(2), 79-83.
- Alizadeh, A., Mahvi, A. H., & Fakhri, Y. (2014). The Effect of Tobacco Smoking On Concentration of 222 Rn Indoor Air and the Annually Received Effective Dose. *Journal of Applied Sciences Research*, 10.
- Al-Khateeb, H. M., Al-Qudah, A. A., Alzoubi, F. Y., Alqadi, M. K., & Aljarrah, K. M. (2012). Radon concentration and radon effective dose rate in dwellings of some villages in the district of Ajloun, *Jordan. Applied Radiation and Isotopes*, 70, 1579-1582. http://dx.doi.org/10.1016/j.apradiso.2012.04.009
- Amin, R. M. (2013). Evaluation of radon gas concentration in the drinking water and dwellings of south-west Libya, using CR-39 detectors. *International Journal of Environmental Sciences*, 4. http://dx.doi.org/10.6088/ijes.2014040400005
- Auvinen, A., Salonen, L., Pekkanen, J., Pukkala, E., Ilus, T., & Kurttio, P. (2005). Radon and other natural radionuclides in drinking water and risk of stomach cancer: A case cohort study in Finland. *International Journal of Cancer*, 114, 109-113. http://dx.doi.org/10.1002/ijc.20680
- Binesh, A., Mohammadi, S., Mowlavi, A. A., & Parvaresh, P. (2010). Evaluation of the radiation dose from radon ingestion and inhalation in drinking water. *International Journal of Water Resources and Environmental Engineering*, 2, 174-178.
- Borio, R., Rongoni, A., Saetta, D. M. S., Desideri, D., & Roselli, C. (2005). Radon and tritium measurements in drinking water in a region of central Italy (Umbria). *Journal of Radioanalytical and Nuclear Chemistry*, 266, 397-403. http://dx.doi.org/10.1007/s10967-005-0923-2
- Galip, Y., & Gasparonb, M. (2013). Preliminary risk assessment of radon in groundwater: a case study from Eskisehir, Turkey. *Isotopes in environmental and health studies*, 49(2), 163-179. http://dx.doi.org/10.1080/10256016.2013.739562
- Ishikawa, T., Tokonami, S., Yoshinaga, S., & Narazaki, Y. (2005). Airborne and waterborne radon concentrations in areas with use of groundwater supplies. *Journal of radioanalytical and nuclear chemistry*, 267, 85-88. http://dx.doi.org/10.1007/s10967-006-0012-1
- Ju, Y.-J., Ryu, Y.-H., & Jang, H.-C. (2012). A Study on Concentration Measurements of Radon-222 (Uranium Series) and Radon-220 (Thoron Series) Emitted to the Atmosphere from Tex (Cementitious), Red Brick, and Ecocarat among Construction Materials. *Korean Physical Society*, 60, 1177-1186. http://dx.doi.org/10.3938/jkps.60.1177
- Ju, Y.-J., Ryu, Y.-H., Jang, H.-C., Dong, K.-R., Chung, W.-K., Cho, J.-H., ... Lim, C.-S. P.-S. (2012). A Study on Concentration Measurements of Radon-222 (Uranium Series) and Radon-220 (Thoron Series) Emitted to the Atmosphere from Tex (Cementitious), Red Brick, and Ecocarat among Construction Materials. *Korean Physical Society*, 60, 1177-1186. http://dx.doi.org/10.3938/jkps.60.1177
- Kralik, C., Friedrich, M., & Vojir, F. (2003). Natural radionuclides in bottled water in Austria. *Journal of environmental radioactivity*, 65, 233-241. http://dx.doi.org/10.1016/S0265-931X(02)00099-1

- Lee, J.-M., & Kim, G. (2006). A simple and rapid method for analyzing radon in coastal and ground waters using a radon-in-air monitor. *Journal of Environmental Radioactivity*, 89, 219-228. http://dx.doi.org/10.1016/j.jenvrad.2006.05.006
- Mehra, R., & Bala, P. (2013). Estimation of annual effective dose due to Radon level in indoor air and soil gas in Hamirpur district of Himachal Pradesh. *Journal of Geochemical Exploration*.
- Motesaddi, S., Fakhri, Y., Alizadeh, A., Mohseni, S. M., Jafarzadeh, S., & Mahvi, A. H. (2014). Effective dose of Radon222 and thoron220 in the indoor air of Genow hot springs of Bandar Abbas. *Advances in Environmental Biology*, *8*, 453-459.
- Oner, F., Yalim, H., Akkurt, A., & Orbay, M. (2009). The measurements of radon concentrations in drinking water and the Yeşilırmak River water in the area of Amasya in Turkey. *Radiation Protection Dosimetry*, *133*, 223-226. http://dx.doi.org/10.1093/rpd/ncp049
- Przylibski, T. A., Mamont-Cies'la, K., Kusyk, M., Dorda, J., & Kozlowska, B. (2004). Radon concentrations in groundwaters of the Polish part of the Sudety Mountains (SW Poland). *Journal of Environmental Radioactivity*, 75, 193-209.
- Radiation, U. N. S. C. o. t. E. o. A. (2000). UNSCEAR 2000. Sources and effects of ionizing radiation, 2.
- Rezaei, D., & Jalili-Majareshin, A. (2011). Concentration rate measurement of radon gas in hot springs of Sarein as a tourism city with RAD7 and investigation physical methods to reduce radon concentration in water. Department of Physics, University of Mohagheghe Ardabili.
- Rožmarić, M., Rogi, M., Benedik, L. and Štrok, M. (2012). Natural radionuclides in bottled drinking waters produced in Croatia and their contribution to radiation dose. *Science of the Total Environment*, *437*, 53-60. http://dx.doi.org/10.1016/j.scitotenv.2012.07.018
- Sahin, L., Çetinkaya, H., Saç, M. M., & Içhedef, M. (2013). Determination of radon and radium concentrations in drinking water samples around the city of Kutahya. *Radiation Protection Dosimetry*, *155*, 474-482. http://dx.doi.org/10.1093/rpd/nct019
- Somlai, K., Tokonami, S., Ishikaw, T., Vancsur, P., Gáspár, M., Jobbágy, V., Somlai, J., & Kovács, T. (2007). 222Rn concentrations of water in the Balaton Highland and in the southern part of Hungary, and the assessment of the resulting dose. *Radiation Measurements*, 42, 491-495
- Somlai, K., Tokonami, S., Ishikawa, T., Vancsura, P., Gáspár, M., Jobbágy, V., ... Kovács, T. (2007). 222Rn concentrations of water in the Balaton Highland and in the southern part of Hungary, and the assessment of the resulting dose. *Radiation Measurements*, 42, 491-495. http://dx.doi.org/10.1016/j.radmeas.2006.11.005
- Todorovic, N., JovanaNikolov, SofijaForkapic, IstvanBikit, DusanMrdja, MiodragKrmar and Veskovic, M. (2012).Public exposure to radon in drinking water in SERBIA. *Applied RadiationandIsotopes*, 70, 543-549. http://dx.doi.org/10.1016/j.apradiso.2011.11.045
- Todorovic, N., Nikolov, J., Forkapic, S., Bikit, I., Mrdja, D., Krmar, M., & Veskovic, M. (2012). Public exposure to radon in drinking water in SERBIA. *Applied Radiation and Isotopes*, 70, 543-549.
- Torres-Durán, M., Barros-Dios, J. M., Fernández-, A., & Ruano-Ravina, V. A. (2014). Residential radon and lung cancer in never smokers: A systematic review. *Cancer Letters*.
- Villalba, L., Sujoa, L. C., Cabrera, M. E. M., Jime'neza, A. C., Villalobos, M. R. a., Mendoza, C. J. D., Tenorio, L. A. J., Rangeld, I. D. v., & Peraz, E. F. H. (2005). Radon concentrations in ground and drinking water in the state of Chihuahua, Mexico. *Journal of Environmental Radioactivity*, 80, 139-151. http://dx.doi.org/10.1016/j.jenvrad.2004.08.005
- WHO. (2004). Guidelines for drinking-water quality: Recommendations. World Health Organization, 1.
- WHO. (2006). Guidelines for drinking-water quality: First addendum to volume 1, Recommendations. World Health Organization, 1.
- Xinwei, L. (2006). Analysis of radon concentration in drinking water in Baoji (China) and the associated health effects. *Radiation Protection Dosimetry*, *121*, 452-455. http://dx.doi.org/10.1093/rpd/ncl048
- Yalcin, S., Gurler, O., Akar, U. T., Incirci, F., Kaynak, G., & Gundogdu, O. (2011). Measurements of radon concentration in drinking water samples from Kastamonu (Turkey). *Isotopes in environmental and health studies*, 47, 438-445. http://dx.doi.org/10.1080/10256016.2011.618270

Yiğitoğlu, I., Öner, F., Yalim, H., Akkurt, A., Okur, A., & Özkan, A. (2010). Radon concentrations in water in the region of Tokat city in Turkey. *Radiation Protection Dosimetry*, 142, 358-362. http://dx.doi.org/10.1093/rpd/ncq191

Copyrights

Copyright for this article is retained by the author(s), with first publication rights granted to the journal.

This is an open-access article distributed under the terms and conditions of the Creative Commons Attribution license (http://creativecommons.org/licenses/by/3.0/).