Evaluation of Asphaltene Stability During CO₂ Flooding at Different Miscible Conditions and Presence of Light Components

Vahid Alipour Tabrizy¹ & Aly A. Hamouda²

¹ Department of Reserve Replacement, ASG PTC, Statoil ASA, Norway

² Department of Petroleum Engineering, University of Stavanger, 4036 Stavanger, Norway

Correspondence: Vahid Alipour Tabrizy, Department of Reserve Replacement, ASG PTC, Statoil ASA, Norway. Tel: 47-90-039-846. E-mail: vtab@statoil.com

Received: December 12, 2013	Accepted: January 6, 2014	Online Published: January 10, 2014
doi:10.5539/eer.v4n1p32	URL: http://dx.doi.org/10.5539/eer.v4n1p32	

Abstract

The negative side effect of the flooding with CO_2 is asphaltene deposition; while little work was reported in the literature on asphaltene precipitation due to CO_2 flooding in presence of light components. The main objective in this paper is to address asphaltene precipitation for oil containing methane and propane due to CO_2 flooding at different miscibility conditions. Experimental measured asphaltene deposition due to miscible CO_2 injection is compared with corresponding values estimated by proposed model. It is shown that there is a critical concentration of CO_2 , where below it; solubility parameter of the liquid is enhanced, hence preventing asphaltene from depositing. The first objective of the paper is to address an approach which is based on solubility parameters/ CO_2 fraction in the liquid to qualitatively assess stability/instability region for the asphaltene. The second objective is to quantitatively compare the predicted and experimental results. It is shown that a higher risk for asphaltene deposition in case of chalk cores than for sandstone cores.

Keywords: miscible CO₂ flooding, asphaltene, solubility parameter, light components

1. Introduction

Carbone dioxide flooding in Enhanced Oil Recovery (EOR) processes has been encouraging; however it may result to asphaltene deposition which it turns affect reservoir rock and fluid properties (Moritis, 2006; Chukwudeme & Hamouda, 2009; Hamouda et al., 2008; Idem & Ibrahim, 2002; Simon et al., 1978; De Boer et al., 1995; Burke et al., 1990; Haskett & Tartera, 1965). Haskett and Tartera (1965) reported that crude oils with low asphaltene percentage could experience asphaltene precipitation/deposition due to pressure reduction in early stage recovery, as well as reservoir fluid composition variations during enhanced recovery by gas/chemical injection.

Different models have been reported in the literature to describe the behaviour of asphaltene deposition using different approaches. Hirschberg (1984) described a method based on solubility model using the Flory-Huggins theory with thermodynamic model considering temperature and pressure effects on asphaltene precipitation. Kawanaka et al. (1991) extended Hirschberg et al. (1984) approach considering asphaltene is a large nonhomogeneous polymers providing better fitting though increasing, the number of parameters to be adjusted. Thomas et al. (1992) derived an empirical correlation including the precipitated asphaltene as a multicomponent system using liquid-solid wax theory. Yang et al. (1992) described a modified Hirschberg solubility model and pointed that the oil phase should be modelled as a multicomponent system. Nghiem (1999) documented a thermodynamic solid model to see the dynamic description of asphaltene precipitation/deposited using a compositional simulator during miscible CO₂ injection. Paricaud et al. (2002) used statistical association fluid (SAFT) theory of the thermodynamics of large chain polymers used to model the onset of stability of polymer-colloid mixtures. Updated Statistical association fluid theory (SAFT) Equation of State derived by Chapman et al. (2004) was described providing the influence of polymer shape, Van der Waals interaction and aggregation of molecules. Kirangkrai et al. (2007) showed an empirical correlation between the solubility parameter limit and the molar volume of precipitants to observe the effect of dissolved gas on the onset solubility parameter of live oils. Gonzalez et al. (2008) demonstrated that CO_2 can be an inhibitor or a promoter of asphaltene precipitation depending on temperature, pressure, and composition studied. They have shown that at specific pressure and for specific live oil, CO_2 addition increases the asphaltene stability less than the crossover temperature, while above this point, the asphaltene is more unstable when the CO_2 concentration is increased. Hamouda et al. (2009) derived a modified solubility equation to take to account the effect of dissolved CO_2 fraction on asphaltene precipitation. The model considers the volume occupied by one mole of CO_2 and fluid as a function of the solubility parameter of the fluid. They have proved that below an onset CO_2 fraction (mol%) in fluid, asphaltene is stabilized, while asphaltene precipitates based on the model and observed experimental asphaltene solubility as a function of temperature and pressure. Verdier et al. (2006) considered the effect of pressure and temperature on asphaltene instability in presence of gas components. They observed experimentally and verified with the thermodynamic model, the solubility of asphaltene in oil increases with increasing pressure and decreasing temperature.

Compositional models considering oil as multicomponents system and asphaltene molecular shape and size can have a more robust estimation of asphaltene solubility/precipitation. Hamouda et al. (2009) reported higher oil recovery due to better sweep efficiency in cores with higher deposited asphaltene. Among proposed models, none of them can predict asphaltene precipitation which could results to divergence of CO₂ streamlines and higher sweep efficiency.

In spite of the fact that there are many literatures describing asphaltene solubility in oil and associated proposed thermodynamical models, few works can link the measured experimental asphaltene deposition in rocks and estimated values predicted by model. Within them, the influence of light components in oil (e.g., methane and propane) on asphaltene precipitation during CO_2 miscible flooding is even not addressed individually. The main objective in this paper is to address asphaltene precipitation due to CO_2 miscible flooding of oil containing methane and propane at different miscibility conditions. A comparison is made in the paper between asphaltene precipitated and estimated.

2. Experiments

2.1 Cores

Outcrop chalks and outcrop Benthiemer sandstones are used in this study. The chalks have porosity of forty up to forty eight percentages and absolute permeability of two to six mili Darcy. Sandstone cores have porosity near twenty to twenty five percentage and permeability range between six to nine hundreds mili Darcy. Both types of cores are in macro scale homogenous while sandstone cores are in micro scale heterogeneous.

2.1.1 Preparation of Fluids Containing Asphaltene and Light Components

The synthetic oil system is composed of asphaltene from crude oil in addition of n-C₇ (with the ratio of 1 to 40). Mixture of crude oil and heptane was shaken for at least two times a day and left for two days to reach equilibrium conditions, and then the solution was centrifuged and filtered through a 0.22 micrometre filter and dried for 1 day using a vacuum at room temperature. 0.25 g asphaltene was dissolved in toluene (22 ml) and mixed with 0.01 M stearic acid (CH₃(CH₂)₁₆CO₂H) dissolved in n-decane (42 ml) and then filtered for chalk cores, and 0.01 M N, N-dimethyldodecylamine (CH₃(CH₂)₁₁N(CH₃)₂) dissolved in n-decane (42 ml) and after filtration is used for sandstone cores. The live oils are made by mixing of methane and propane with the dead oil at a constant gas oil solubility ratio (GOR = 280 ft³/bbl at standard conditions). The methane or propane was supported from cylinder at P_b to the dead oil cell containing dead oil by pump to make the live oil, and then the live oil cell was rotated by the rotating mixer with the speed of 50 rpm. The pressure of the cell was observed twice per hour. Then, the pressure was set as required using a pump, to keep a pressure higher than the calculated P_b of the fluid. Stable pressure was reached by mixing process for at least one day.

2.2 Experimental Procedure

Experimental apparatus is demonstrated in Figure 1. The CO₂ is injected after aging for cores by dead oil using core holder that consists of Hassler core holder and rubber/nylon sleeve to prevent from any corrosion by Carbone dioxide. For CO₂ injection of saturated cores with live oil, first the dead oil is removed by live oil near 1 PV with injection pressure of at least 20 bar higher than the P_b live oil. The oil saturated core (with live or dead oil) was flooded with CO₂ at pressure equal to MMP. CO₂ was flooded into the core at constant pressures of 90 \pm 0.2, 120 ± 0.2 and 140 ± 0.2 bar for corresponding temperatures of 50, 70 and 80 °C. The pressure of gas is providing by injection pump. Mass flow meter one measures the inlet flow properties of Carbone dioxide (mass flow rate, density and total mass). A back pressure regulator is attached to the core to control the pressure during CO₂ flooding. The outlet flow properties (mass flow rate, density and total mass) of the produced gas/effluent were determined using flow meter two connected to the separator. The CO₂ injection continued for at least 4 PV until steady state condition that no extra oil is produced. Finally core was dried using vacuum at a temperature of

120 °C until a constant weight was reached. Flooded cores by CO_2 were crushed as powder and dried in oven under vacuum. The asphaltene precipitated is obtained from the weight of the dried core before the experiments and after the flooding from powdered cores at high temperature and under vacuum. The experimental errors of selected repeated crush cores are within ten percent. It is worth mentioning that the variations of observed asphaltene precipitation weights are more than this limit.

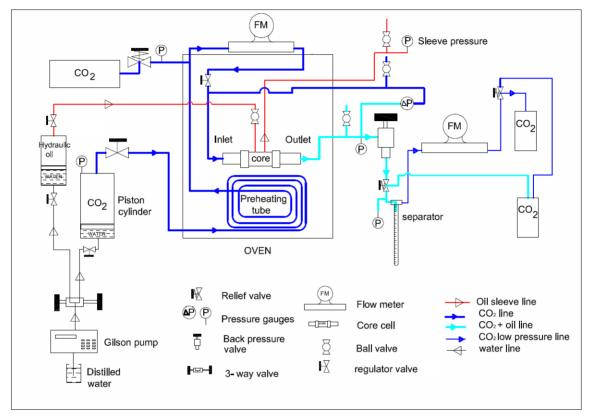


Figure 1. Experimental set up (Vahid Alipour Tabrizy, 2012)

3. Main Results and Analysis

3.1 Effect of Miscible CO₂ Flooding on Asphaltene Deposition

As CO_2 dissolves in the oil, the oil expands and the interfacial tension between oil and CO_2 reduces. Light hydrocarbon components can also be vaporized/extracted by Carbone dioxide. Oil composition gradients are developed from the injection inlet until production outlet depending on the mole percentage of injected Carbone dioxide and flooding conditions. To address the effect of the miscible CO_2 flooding on the asphaltene precipitation, it is important to determine the solubility parameter for different oil compositions (live and dead oils) and different flooding conditions. There are a wide spread definition of the solubility parameter (Verdirer & Anderson, 2005). The definition where the cohesive energy is equal to the residual internal energy is used by applying the equation below for liquid solubility parameter. This is adapted in this work to account for pressure and temperature effects.

$$\delta_{L} = \left(\frac{U_{vap}(T, P=0) - U_{liq}(T, P)}{V_{liq}(T, P)}\right)^{1/2}$$
(1)

Where U_{vap} and U_{Liq} are internal energy of vapour and liquid phases respectively and V_{Liq} demonstrate the volume of the one mole of mixture and are obtained from Redlich–Kwong equation of state -Peneloux Equation of State, using PVT simulator version Seventeen (2007).

The definition of asphaltene solubility parameter (δ_A) as a function of temperature, by Hirschberg et al. (1984) is used in this work.

$$\delta_{A} = 20.04 * \left(1 - 1.07 * 10^{-3} * T(C) \right) \tag{2}$$

At miscible flooding condition of 90 bar and 50 °C, a comparison of liquid solubility parameters for dead and live oils is shown in Figure 2 for the different mol% of CO_2 in the liquid. At this flooding condition, asphaltene precipitation is probable. The probability increases with the CO₂ content for both dead and live oil. Live oil #1 (methane with dead oil), shows slightly less difference between δ_A and δ_L at all CO₂ contents compared to live oil #2 (recombined methane and propane with dead oil recombined at same gas oil ratio), indicating asphaltene instability. Kirangkrai et al. (2007) observed similar trend in their study of asphaltene instability in live crude oils. Verdier et al. (2006) reported same observation, where solubility parameter of the liquids decreases with dissolved gas in the liquid. The effect of temperature and pressure is shown for model oil and live oils. The combined temperatures and pressures for miscible flooding of model oil are 50 °C/90 bar, 70 °C/120 bar and 80 °C/140 bar, however, for the live oil, the temperature is kept at 50 °C and the pressure changed similar to that for model oil. This is done in order to be within minimum miscibility pressure. The results obtained for the model oil at 50, 70 and 80 °C and pressures of 90, 120 and 140 bar are shown in Figure 3 to Figure 5, respectively. For a same CO₂ content, it is shown that the higher the pressure, the higher $\delta_{\rm L}$ is. As CO₂ content less than 10% mole, the asphaltene is stable for combined miscible conditions of 50 °C and pressures of 140 and 120 bar (Figure 3). When the temperature is then increased, for CO_2 content less than 10% mole, to 70 and 80 °C with pressures 120 and 140 bar, the asphaltene became in the unstable region (Figure 4). However, Figure 5 indicates that asphaltene is in the unstable region for the combined miscibility conditions of 50 °C/90 bar, 70 °C/120 bar and 80 °C/140 bar. On the other hand for the live oil #1 and #2 as shown in Figure 6a and Figure 6b, respectively, in general, same trend as for the model oil is observed. However at all temperature/ pressure combinations, the oil lay in the unstable region. It can also be seen that in all cases, increasing pressure increases the asphaltene stability while increasing the temperature reduces the asphaltene stability. The asphaltene stability is related qualitatively to the solubility parameter. This is in agreement with the findings by Verdier et al. (2006).

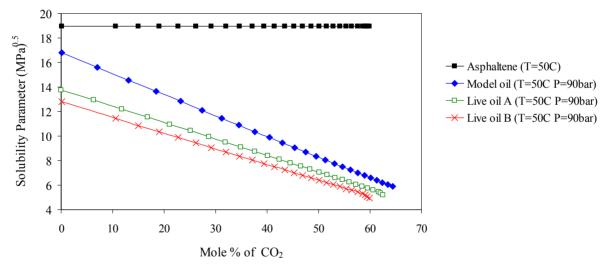


Figure 2. Comparison between liquid solubility parameter and asphaltene solubility parameter for different types of oil at flooding temperature of 50 °C and flooding pressure of 90 bar

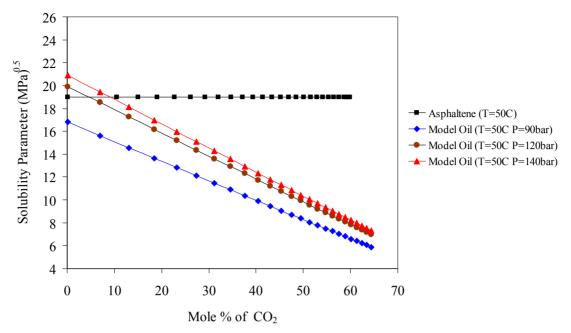


Figure 3. Comparison between liquid solubility parameters and asphaltene solubility parameter for model oil at flooding temperature of 50 °C and different flooding pressures

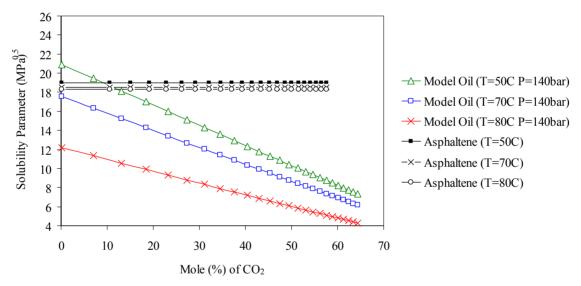


Figure 4. Comparison between liquid solubility parameters and asphaltene solubility parameter for model oil at flooding pressure of 140 bar and different flooding temperatures

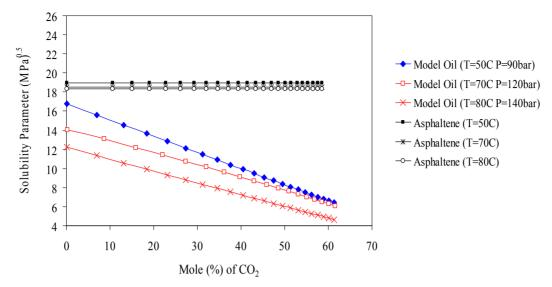
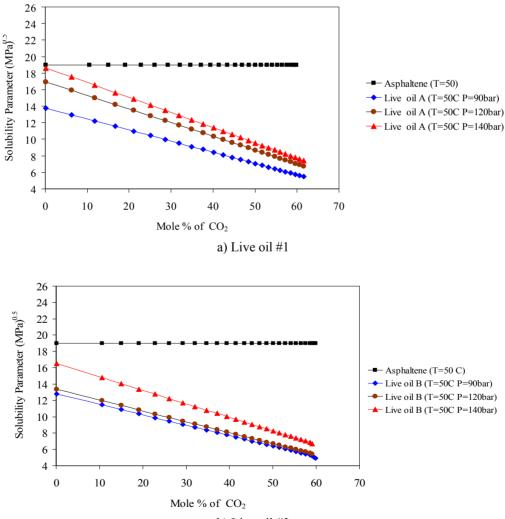


Figure 5. Comparison between liquid solubility parameters and asphaltene solubility parameter for model oil at different miscibility conditions (T=50 °C/P=90 bar, T=70 °C/P=120 bar, T=80 °C/P=140 bar)



b) Live oil #2

Figure 6. Comparison of liquid solubility parameter and asphaltene solubility parameter at flooding temperature of 50 °C and different flooding pressures for a) live oil #1 and b) live oil #2

3.2. Comparison Between Precipitated and Estimated Asphaltene

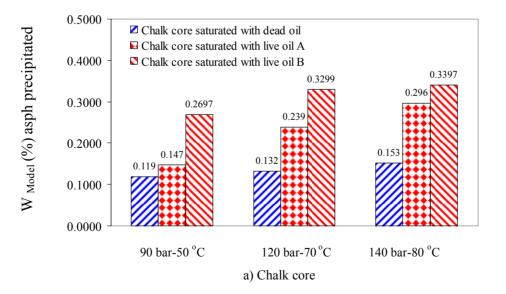
Asphaltene deposition is estimated using the model developed by Hamouda at al. (2009) defined by Equation (3). Figure 7a and Figure 7b compare the estimated asphaltene from flooded cores, saturated with different dead and live oil types, at different miscibility conditions.

$$WA_{Model}(\%) = \frac{W_{TAL} - W_{AL}}{\left(V_{TL} - V_{TL} * exp\left[\frac{V_A}{V_L} - 1 - \frac{V_A}{RT}(\delta_A - \delta_L)^2\right]\right)\rho_A + W_{AL}} *100$$
(3)

Where, W_{TAL} shows the total asphaltene in the liquid (g), W_{AL} is the mass of asphaltene in the liquid phase (g), ρ_A and V_{TL} represents the asphaltene density(g/cm³) and the total volume of solution (cm³), A and L shows respectively to asphaltene and liquid phase, V(cm³/mol) and T(K) shows volume of one mole and temperature, R (MPa.cm³.mol⁻¹ K⁻¹) is the gas constant and δ_A and δ_L (MPa^{1/2}) are solubility parameters for asphaltene and liquid, respectively. The experimental results for the different cases are shown in Figure 8a and Figure 8b, for sandstone and chalk, respectively. Higher asphaltene deposition corresponds to the higher miscible flooding conditions and presence of the light components (methane and propane), for both types of the cores. This is in line with the indicated results from the solubility parameter curves, where at the aforementioned conditions and presence of light components, the more the risk for precipitation as the difference between δ_A and δ_L increases. It can also be seen that the amount of asphaltene deposition is higher in the case of chalk compared to sandstone for the same oil type and flooding conditions. This may be due to the difference in the surface area for the two cores. Kozeny-Carman correlation demonstrated that chalk cores have tighter pore throats and larger surface areas compared to that for sandstone cores, where, the surface area changes between one and two m²/g while for sandstone cores, the surface area varies between 0.02 and 0.04 m²/g. It is attempted here to relate asphaltene deposition induced by miscible CO₂ flooding mechanism to the mixing zone index (I) defined by Equation (4).

$$I = 3.625 \sqrt{\frac{K_L}{vx}} \tag{4}$$

In this equation, K_L is longitudinal dispersion coefficient (m²/sec), v is the one dimensional velocity of the injected CO₂ through core and x is the length of core.



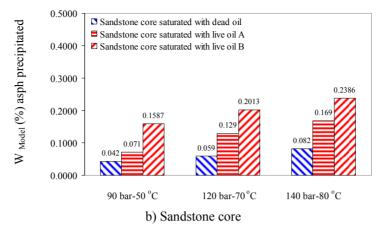
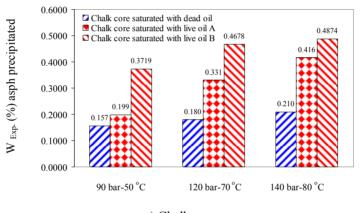


Figure 7. Comparison between predicted amount of asphaltene deposition for different types of oil at different miscibility conditions (T=50 °C/P=90 bar, T=70 °C/P=120 bar, T=80 °C/P=140 bar) in a) chalk core and b) sandstone core





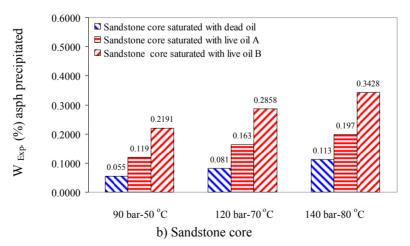


Figure 8. Comparison between experimental measured asphaltene deposition for different types of oil at different miscibility conditions (T=50 °C/P=90 bar, T=70 °C/P=120 bar, T=80 °C/P=140 bar) in a) chalk core and b) sandstone core

Figure 9 compares the mixing zone index at three miscible flooding conditions for both sandstone and chalk cores. The figure shows that miscible bank zone increases as the miscible flooding conditions increase. In other words, surface area and the mixing zone enhance the contact efficiency between the flooding and flooded fluids.

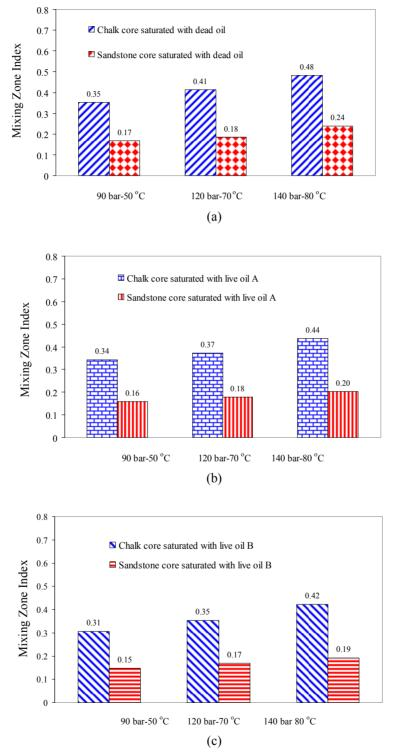


Figure 9. Comparison of mixing zone index for a) chalk and sandstone cores saturated with dead oil b) cores saturated with live oil #1 (with methane and gas oil ratio as 280 ft³/bbl at standard conditions and c) cores saturated with live oil #2 with methane and propane and gas oil ratio as 280 ft³/bbl at standard conditions)

4. Conclusions

An approach to assess the process for asphaltene deposition during the miscible CO_2 flooding is developed. The approach is based on solubility parameters/ CO_2 fraction in the liquid. The used solubility parameter of the liquid is defined when cohesive energy is equal to the residual internal energy. The adapted equation accounts for pressure and temperature effects. This approach enables the determination of the critical CO_2 fraction that below it the asphaltene is stable.

Solubility parameters increases with pressure and decreases with temperature. In general, the presence of light components enhances the risk for the asphaltene instability. The comparison between predicted and experimental asphaltene deposition, is in agreement with the trend of the results obtained from the solubility parameters/ CO_2 content, where the light components and the higher the miscible flooding conditions, induced asphaltene instability.

Acknowledgements

The authors wish to thank the University of Stavanger for the financial support, Krzysztof Piotr Dziadosz for his undeniable technical supports, Svein Myrhen for Lab view support and Inger Johanne for her positive attitude and great assistance in getting the chemicals used in this work.

References

- Alipour, T. V. (2012). Investigated miscible CO₂ flooding for enhancing oil recovery in wettability altered chalk and sandstone rock (Doctoral dissertation). University of Stavanger, Norway.
- Burke, N., Hobbs, R., & Kashou, S. (1990). Measurement and Modeling of Asphaltene Precipitation (includes associated paper 23831). *Journal of Petroleum Technology*, 42(11), 1440-1446.
- Chapman, W. G., Sauer, S. G., Ting, D., & Ghosh, A. (2004). Phase behavior applications of SAFT based equations of state—from associating fluids to polydisperse, polar copolymers. *Fluid phase equilibria*, 217(2), 137-143.
- Chukwudeme, E. A., & Hamouda, A. A. (2009). Enhanced oil recovery (EOR) by miscible CO₂ and water flooding of asphaltenic and non-asphaltenic oils. *Energies*, 2(3), 714-737.
- De Boer, R. B., Leerlooyer, K., Eigner, M. R. P., & Van Bergen, A. R. D. (1995). Screening of crude oils for asphalt precipitation: theory, practice, and the selection of inhibitors. *Old Production & Facilities, 10*(1), 55-61.
- Gonzalez, D. L., Vargas, F. M., Hirasaki, G. J., & Chapman, W. G. (2007). Modeling Study of CO₂-Induced Asphaltene Precipitation. *Energy & Fuels*, 22(2), 757-762.
- Hamouda, A. A., Chukwudeme, E. A., & Mirza, D. (2009). Investigating the effect of CO₂ flooding on asphaltenic oil recovery and reservoir wettability. *Energy & Fuels*, *23*(2), 1118-1127.
- Haskett, C., & Tartera, M. (1965). A practical solution to the problem of asphaltene deposits-Hassi Messaoud Field, Algeria. *Journal of petroleum technology*, 17(4), 387-391.
- Hirschberg, A., DeJong, L. N. J., Schipper, B. A., & Meijer, J. G. (1984). Influence of temperature and pressure on asphaltene flocculation. *Old SPE Journal*, 24(3), 283-293.
- Idem, R. O., & Ibrahim, H. H. (2002). Kinetics of CO₂-induced asphaltene precipitation from various Saskatchewan crude oils during CO₂ miscible flooding. *Journal of petroleum science and engineering*, *35*(3), 233-246.
- Kawanaka, S., Park, S. J., & Mansoori, G. A. (1991). Organic deposition from reservoir fluids: a thermodynamic predictive technique. *SPE Reservoir Engineering*, 6(2), 185-192.
- Kraiwattanawong, K., Fogler, H. S., Gharfeh, S. G., Singh, P., Thomason, W. H., & Chavadej, S. (2007). Thermodynamic solubility models to predict asphaltene instability in live crude oils. *Energy & fuels*, 21(3), 1248-1255.
- Moritis, G. (2006). 2006 worldwide EOR survey. Oil & Gas Journal, 45-57.
- Nghiem, L. X. (1999). Phase Behaviour Modeling and Compositional Simulation of Asphaltene Deposition in Reservoirs (Doctoral dissertation). University of Alberta, Department of Civil and Environmental Engineering, Edmonton, AB, Canada.
- Paricaud, P., Galindo, A., & Jackson, G. (2002). Recent advances in the use of the SAFT approach in describing electrolytes, interfaces, liquid crystals and polymers. *Fluid phase equilibria*, 194, 87-96.

- Simon, R., Rosman, A., & Zana, E. (1978). Phase-behavior properties of CO₂-reservoir oil systems. *Old SPE Journal*, 18(1), 20-26.
- Verdier, S., & Andersen, S. I. (2005). Internal pressure and solubility parameter as a function of pressure. *Fluid phase equilibria*, 231(2), 125-137.
- Verdier, S., Carrier, H., Andersen, S. I., & Daridon, J. L. (2006). Study of pressure and temperature effects on asphaltene stability in presence of CO₂. *Energy & fuels*, 20(4), 1584-1590.
- Yang, Z., Ma, C. F., Lin, X. S., Yang, J. T., & Guo, T. M. (1999). Experimental and modeling studies on the asphaltene precipitation in degassed and gas-injected reservoir oils. *Fluid phase equilibria*, 157(1), 143-158.

Copyrights

Copyright for this article is retained by the author(s), with first publication rights granted to the journal.

This is an open-access article distributed under the terms and conditions of the Creative Commons Attribution license (http://creativecommons.org/licenses/by/3.0/).